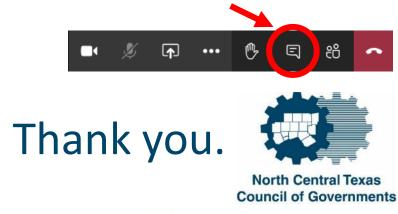
### The Irving to Frisco Corridor Project Advisory Committee meeting will begin shortly.

Please mute your microphones and enter your name and organization in the chat box.























































#### IRVING TO FRISCO PASSENGER RAIL CORRIDOR STUDY

**Project Advisory Committee** 9th Meeting

### **Meeting Protocols**

#### **Meeting Protocols**

- Please keep your microphone muted unless speaking
- Please enter your name and organization into the Chat Box
- Please utilize the Raise your hand feature to ask a question or make a comment; you
  may also use the Chat Box for questions and comments



• If joining by phone, please hold your questions and comments until feedback is requested at specified times during presentation

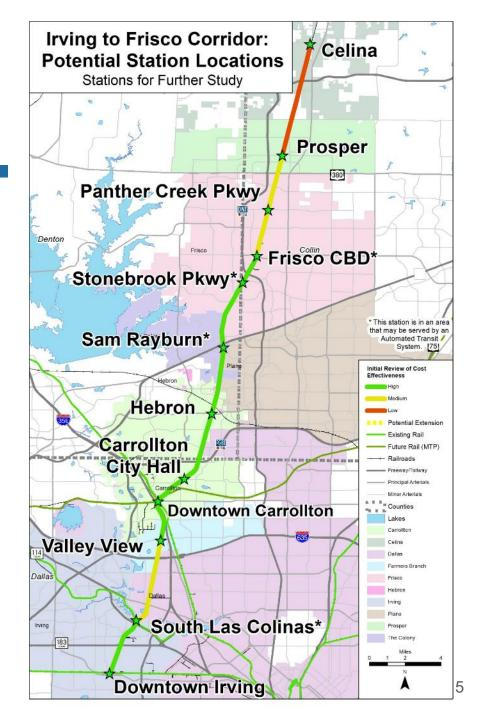
May 20, 2021

### Agenda

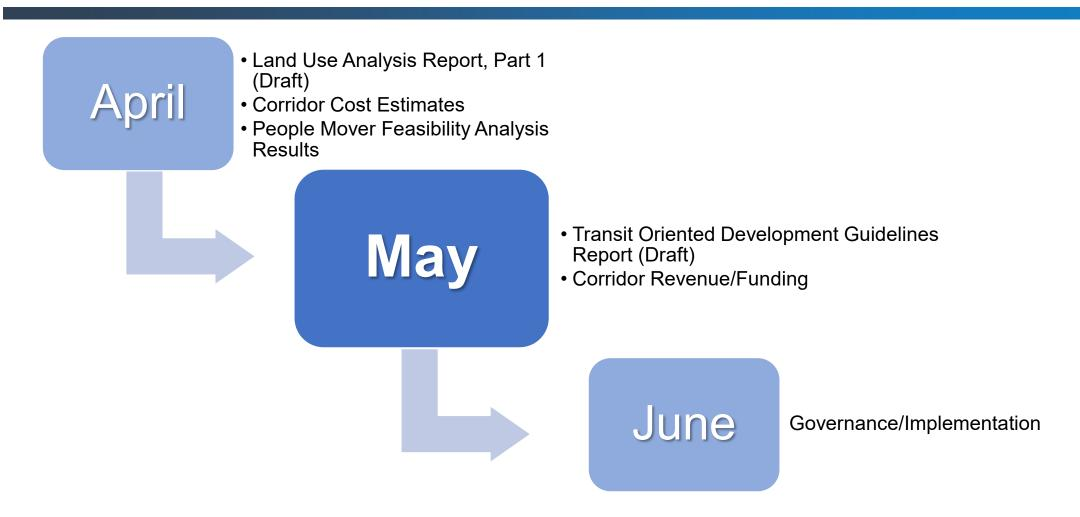
- Meeting Context
- Study Milestones Schedule
- Transit Oriented
   Development Guidelines
   Report
- Corridor Cost Estimates
   Recap

- Corridor Revenue/Funding
- Collin County Transit Study Update
- Questions & Discussion
- Next Steps

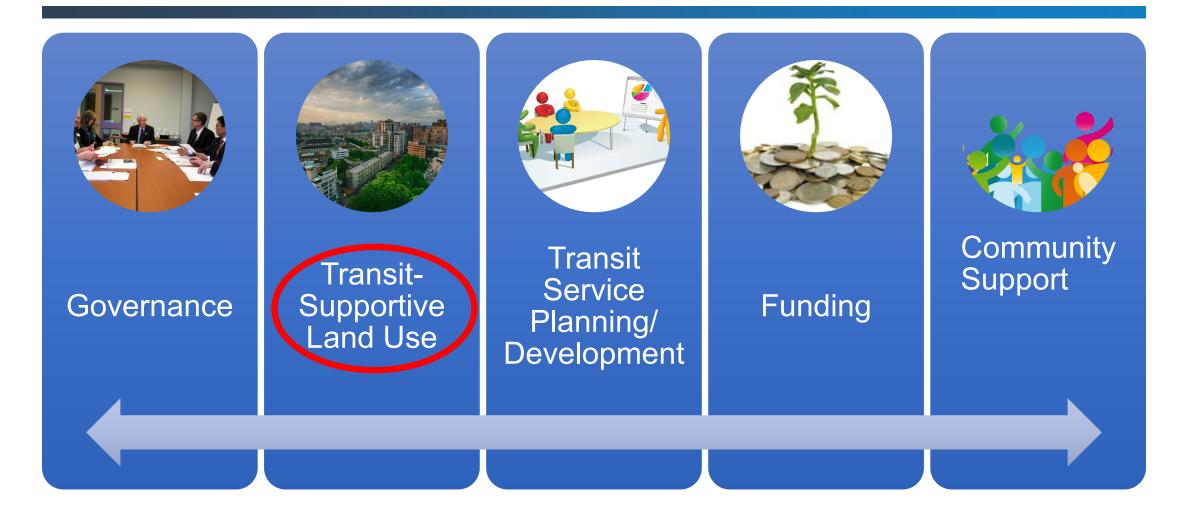
### Meeting Context



### Study Milestones Schedule



### Five Keys to Preparing for Transit



May 20, 2021



## COLLIN COUNTY TRANSIT ORIENTED DEVELOPMENT GUIDELINES

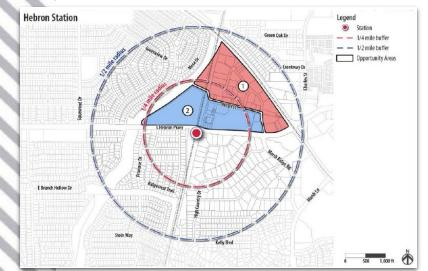


- Public and Stakeholder oriented guide
- Three parts
  - Understanding TOD
  - Delivering TOD in North Texas
  - TOD Types and Design
- Draft version to be provided to PAC for review and comment



# Irving to Frisco Rail Corridor Transit-Oriented Development

- Updated version
- Specific TOD-related suggestions and recommendations for each station area
- Draft version to be provided to PAC for review and comment





### Capital Cost Estimates

Alt.	Limits	Length (Miles)	No. of Station Stops	No. of Vehicles	Total Project Implementation Cost (Year 2021 \$M)	Cost/Mile (\$M)
1	Downtown Irving to Downtown Celina	37.4	12	10	\$1,553.0	\$41.52
2	Downtown Irving to Downtown Prosper	31.0	11	8	\$1,324.4	\$42.72
3	Downtown Irving to Panther Creek Parkway in Frisco	27.9	10	7	\$1,206.0	\$43.26

### Capital Cost Allocation by City

	Alternative #1		Alter	native #2	Alternative #3	
City Name	Percentage of Trip Origins	Capital Cost Allocation by City	Percentage of Trip Origins*	Capital Cost Allocation by City	Percentage of Trip Origins*	Capital Cost Allocation by City
Carrollton	7.8%	\$121,091,000	7.9%	\$104,266,000	8.2%	\$98,486,000
Celina	5.0%	\$76,977,000	4.0%	\$53,499,000	3.2%	\$38,459,000
Dallas	6.0%	\$92,638,000	6.0%	\$79,767,000	6.2%	\$75,345,000
Farmers Branch	0.7%	\$11,247,000	0.7%	\$9,684,000	0.8%	\$9,147,000
Frisco	36.4%	\$564,890,000	36.7%	\$486,405,000	38.1%	\$459,438,000
Irving	14.3%	\$221,679,000	14.4%	\$190,879,000	14.9%	\$180,297,000
Plano	12.5%	\$194,173,000	12.6%	\$167,195,000	13.1%	\$157,926,000
The Colony	10.8%	\$168,078,000	10.9%	\$144,726,000	11.3%	\$136,702,000
Prosper	6.6%	\$102,197,000	6.6%	\$87,998,000	4.2%	\$51,060,000
Totals	100.0%	\$1,552,970,000	100.0%	\$1,324,419,000	100.0%	\$1,206,860,000

<sup>\*</sup>Alt 2 & 3 Trip Origin Percentages determined through station activity and interpolation. Further analysis required.

#### Annual Operating & Maintenance Cost Estimates

Alt.	Limits	Length (Miles)	No. of Station Stops	No. of Vehicles	Total Annual Operating & Maintenance Cost
1	Downtown Irving to Downtown Celina	37.4	12	10	\$24,251,000
2	Downtown Irving to Downtown Prosper	31.0	11	8	\$20,101,100
3	Downtown Irving to Panther Creek Parkway in Frisco	27.9	10	7	\$18,090,900

### **O&M Cost Allocation by City**

	Alternative #1		Alter	native #2	Alternative #3	
	Percentage of Trip Origins	O&M Cost Allocation by City	Percentage of Trip Origins*	O&M Cost Allocation by City	Percentage of Trip Origins*	O&M Cost Allocation by City
Carrollton	7.8%	\$1,890,900	7.9%	\$1,582,500	8.2%	\$1,476,300
Celina	5.0%	\$1,202,100	4.0%	\$812,000	3.2%	\$576,500
Dallas	6.0%	\$1,446,600	6.0%	\$1,210,600	6.2%	\$1,129,400
Farmers Branch	0.7%	\$175,600	0.7%	\$147,000	0.8%	\$137,100
Frisco	36.4%	\$8,821,300	36.7%	\$7,382,300	38.1%	\$6,887,000
Irving	14.3%	\$3,461,700	14.4%	\$2,897,000	14.9%	\$2,702,700
Plano	12.5%	\$3,032,200	12.6%	\$2,537,600	13.1%	\$2,367,300
The Colony	10.8%	\$2,624,700	10.9%	\$2,196,500	11.3%	\$2,049,200
Prosper	6.6%	\$1,595,900	6.6%	\$1,335,600	4.2%	\$765,400
Totals	100.0%	\$24,251,000	100.0%	\$20,101,100	100.0%	\$18,090,900

<sup>\*</sup>Alt 2 & 3 Trip Origin Percentages determined through station activity and interpolation. Further analysis required.

### Funding for Rail Investments

Dedicated revenue sources for Capital and O&M

Portions of funding could vary for capital investment

### Funding Structure

- General Funds
- Sales Tax
- Bonding
- Tax Rate Election
- Joint Venture
- Public Private Partnerships

### Collin County Transit Study Update

- Collin Country Transit Oriented Development Guidelines Report
- Transit Scenario Costs
  - Development of Annual Operating & Maintenance Costs for each Service Scenario
- Transit Scenario Revenue/Funding Options
   Alternative Funding Choices for each Transit Service Type
- Initiated Development of Investment/Governance Options
   Presentation of Options at June Meeting

### Questions & Open Discussion

- Completed or In-Progress Reports
  - Station Area Land Use Analysis
  - Transit Oriented Development Guidelines
- Corridor Cost Estimates
- Funding Sources

### **Next Steps**

- Presentations to Policy Officials
- Summarize Implementation/Governance Considerations
- Prepare Draft Final Report

Next scheduled meeting is **June 17 at 3 pm** 

#### **NCTCOG Team Contacts**

#### **Project Management**

#### Michael Morris, P.E.

Transportation Director (817) 695-9241 mmorris@nctcog.org

#### Dan Lamers, P.E.

Senior Program Manager (817) 695-9263 dlamers@nctcog.org

#### Brendon Wheeler, P.E., CFM

Senior Transportation Planner (682) 433-0478 bwheeler@nctcog.org

#### **Stakeholder Engagement**

#### **Rebekah Hernandez**

Communications
Supervisor
(682) 433-0477
rhernandez@nctcog.org

#### **BNSF Coordination**

#### **Jeff Hathcock**

Program Manager (817) 608-2354 jhathcock@nctcog.org

#### **Travel Demand**

#### **Ying Cheng**

Principal Transportation Planner (817) 608-2359 ycheng@nctcog.org

#### **Donald Parker**

Senior Transportation Planner (817) 608-2380 dparker@nctcog.org