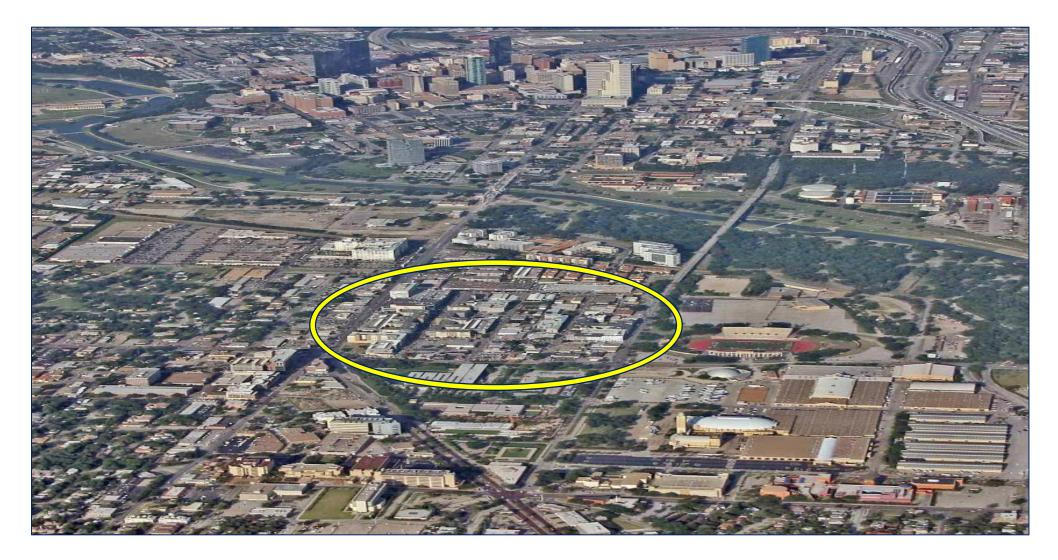
WEST SEVENTH URBAN VILLAGE OVERCOMING THE CHALLENGES OF PARKING & TRAFFIC



Topics

- 1. Geography Project Location/Boundaries
- 2. Parking Problem & Conditions Supply and Demand
- 3. Reframing the Problem
- 4. West 7th Street Committee Concerns
- 5. Demand Review
- 6. Implementation & Results
- 7. Feedback from Stakeholders
- 8. Questions

Project Location



Land Use in Core Area, 2017



OFF-STREET PARKING REQUIREMENTS – 2007

• There was no minimum parking space requirement.



* Mixed-Use = Commercial + Residential

Demand & Supply Overview

Supply Overview

- o 300+ on-street spaces
- 1700 garage spaces dedicated to Crockett Row retail customers, 25% retail employee dedicated.
- > 1400 spaces in Farrington Field available mostly after 10:00 PM Thursday-Sunday
- Private Pay Lots > 200 spaces
- Off street Independent lots (Free parking) > 500 spaces
- o > 4100 total spaces

Demand Snapshot – On Street

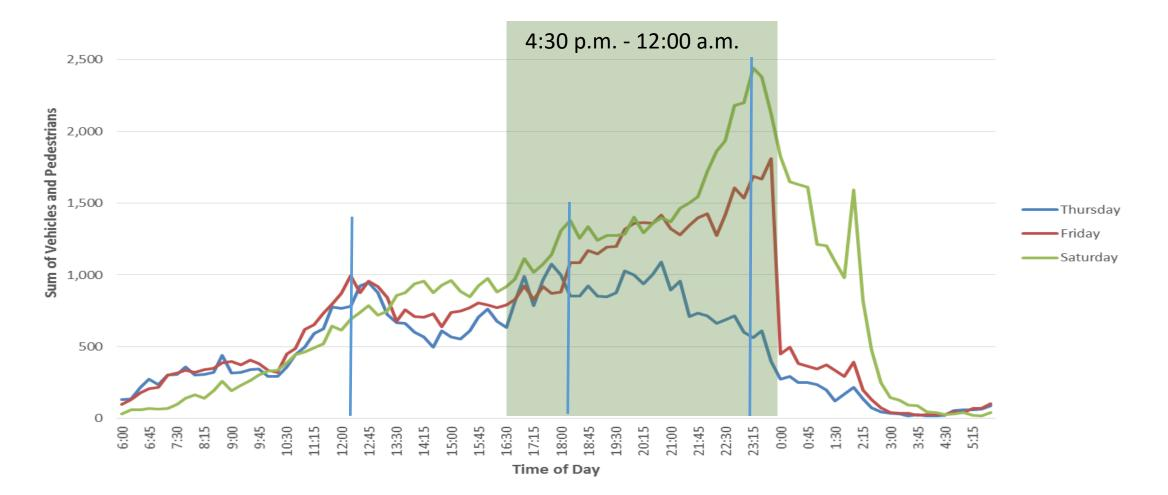
<u>1. October 2014 – Crockett Row Focus</u>

- 92% occupancy in non-peak period Over 1280 review opportunities (14 days)
- Crockett/Morton subset, 17 spaces :
 - Top 20 cars of 190, 43% of stays (215 of 492)

2. August 2018 – Foch/Morton Corridor

- $\circ~$ Review of 36 spaces; 10 AM, 2:00 PM and 6:00 PM
 - >78% occupancy in non-peak period –297
 stays of 379 review opportunities. Higher in peak!

Total Vehicle & Pedestrian Volume by Time of Day, 2017





"On a busy night on a weekend, we may have 3,000 to 5,000 people in a 12-block radius," Lt. Fred Long, FWPD: WFAA Report, October 19th, 2017


"Sometimes the crowds are so thick, emergency vehicles have trouble getting through. It's disorder we've been documenting first-hand." FWPD, WFAA Report, October 19th, 2017

"Cars got so backed up, it became a sea of brake lights." WFAA Report, October 19th, 2017

The Parking Problem



Tragedy of the Commons



- Is a very real economic issue where individuals tend to exploit shared resources so the demand outweighs supply and the resource becomes unavailable for the whole
- Results in High demand for space, Limited spaces, No regulation = Chaotic on-street

Stakeholders Major Concerns: Traffic & Parking

- Vehicular and pedestrian traffic peaks on Thursday, Friday, and Saturday nights
- The coincidence of vehicular and pedestrian congestion creates **unsafe conditions** for first responders as well as for motorists and pedestrians.
- **Misuse of on street parking** resulting in less than 10 percent of the on-street parking spaces are consistently available to the public regardless of time & destination.
- \circ $\,$ Limited employee parking options $\,$

PARKING DEMAND & NEXT STEPS

How do we maximize use of existing spaces – On & Off Street

 \circ Disaggregate demand into constituent pieces

 \circ Metered Parking

 \odot Pricing on street parking

 \circ Multiple Rate

 \circ Variable Rate

 \odot Short term parking rate

 \odot Farrington Field Deal

 \circ By maximizing use of off street parking options – Reduce traffic and congestion

PARKING GROUPS & DEMAND CHANGE - RESULTS

| Parking Groups | Parking Privilege | Situation Pre - Meters | Parking Information | Post-Meters Multiple Rate |
|------------------------------------|-----------------------|---|-------------------------|--|
| All First Time Customers | NA | Private lots/ On street Limited Options | Weak – Visual/ Research | On Street parking availability |
| Crockett Row Customers | Free w/ validation | Garage/ On Street | Very Good | Garage Focus |
| Foch Customers | Free w/ patronage | Lots/ On Street | Very Good | Lot focus |
| West 7 th Bar Customers | Limited-Business Lots | On Street/ Garages/ Anywhere | Very Good | Farrington Field/ On-street |
| Indies Customers | Free on business Lot | Business Lots/ On Street | Very Good | Business Lots/ On Street |
| Crockett Row Employees | Free in garage | On Street/ Garage | Perfect | Garages |
| Foch Employees | Lots/ Farrington | On Street/ Farrington/Lots | Perfect | Farrington Field |
| Indies Employees | Business lot | Business lots/ On Street | Perfect | Business lot |
| Overall Impact | | <u>High On Street Occupancy</u> <u>Rate 78-90% +</u> | | On-Street parking availability Consistently 25% plus |

Implementation

Metered Parking

• Install approximately **300 metered parking spaces** August 2018.

 \checkmark Implementation of multiple rates with variable rate option based on demand.

| | 10:00 a.m. to 4:00 p.m. | 4:00 p.m. to 10:00 p.m. | 10:00 p.m. to 10:00 a.m. |
|------------------|--------------------------|--------------------------|--------------------------|
| Authorized rates | \$0.90 - \$2.50 per hour | \$2.50 - \$4.50 per hour | N/A |
| Initial rates | \$1.00 per hour | \$2.50 per hour | N/A |

One Way Streets

- Public safety purposes
 - ✓ Facilitate effective **crowd control**.
 - ✓ Improve access for **emergency vehicles**.
 - ✓ Reduce vehicle/pedestrian **conflicts**.
- Effective date June 1, 2018.

Farrington Field Parking

 Agreements between Fort Worth ISD and West 7th Restaurant & Bar Association - September 2018





Feedback from Stakeholders

- Crockett Row Management Satisfaction that the gridlock parking problem pre-meters was solved
 - On Street parking is now always available conveying easy access for all customers
- FWPD West Division: Reduced requirements for Officer resources especially on the weekends
- Foch Warehouses: Concern that metered parking is related to a falloff in customer support



Questions?

