

The Transportation Policy Body for the North Central Texas Council of Governments (Metropolitan Planning Organization for the Dallas-Fort Worth Region)

TO: Regional Transportation Council DATE: July 7, 2022

FROM: Vickie Alexander Program Manager

Program Administration

SUBJECT: Modifications to the FY2022 and FY2023 Unified Planning Work Program

for Regional Transportation Planning

The Unified Planning Work Program for Regional Transportation Planning (UPWP) is required by federal and State transportation planning regulations and provides a summary of the transportation and related air quality planning tasks to be conducted by Metropolitan Planning Organization (MPO) staff. The FY2022 and FY2023 UPWP was approved by the Regional Transportation Council and NCTCOG Executive Board in July 2021 and identifies the activities to be carried out between October 1, 2021, and September 30, 2023.

Listed below, and in the following attachment, is the third set of proposed modifications to the FY2022 and FY2023 UPWP. Included in these amendments are new initiatives, project updates, and funding adjustments. The proposed modifications have been posted on the NCTCOG website for public review and comment as part of the June 2022 public outreach opportunity. Comments received as a result of the public outreach process, if any, will be provided to the Regional Transportation Council prior to a request for its approval.

The following modifications reflect initiatives proposed for inclusion in the Unified Planning Work Program that have not yet been approved by the Regional Transportation Council:

- 3.02 Regional Air Quality Planning Rider 7 Air Quality Planning Activities (add initiative and \$257,000 Texas Commission on Environmental Quality funds to support air quality monitoring and assessments of fleet vehicle emissions in Hood and Hunt Counties)
- 3.04 Public Transportation Planning Regional Public Transportation Coordination (add initiative and \$50,000 Transportation Planning Funds [TPF] for University Partnership Program project related to transportation options of rural residents)

The following modifications affect existing projects for which text updates or financial adjustments are being proposed:

- 1.02 Program and Policy Administration Program Administration (add \$157,500 TPF to support NCTCOG service as financial agent for processing costs associated with the Texas Metropolitan Planning Organization [TEMPO], including dues to the national Association of Metropolitan Planning Organizations, which represents the majority of the expenses)
- 1.04 Computer System Applications and Data Management Database and Geographic Information System Management (program additional \$150,000 TPF to support continued activities related to the management and utilization of numerous sources of data and Geographic Information System technologies)
- 2.03 Demographic Data and Forecasts Inventory of Land Use and Demographic Data, Improvement and Maintenance of a Regional Land Use and Demographic Model, Development of Regional Demographic Forecasts, Improvement and Maintenance of a Large Employer Geographic Database, and Development of Auxiliary Geographical Databases (program additional \$150,000 TPF to support continued activities associated with the creation of data products and models related to land use and demographic data)
- 3.02 Regional Air Quality Planning Air Quality Planning (program additional \$100,000 TPF to support continued activities associated with planning to meet air quality requirements)
- 5.03 Land-use/Transportation Initiatives Bicycle and Pedestrian Planning (add \$53,000 local funds to support the bicycle and pedestrian count program, and update text to reflect use of local funds)
- VIII. Overview of Work Program Funding (update Exhibit VIII-2 to reflect the movement of \$45,600 TPF programmed for FY2022 to FY2023 to support continued work activities in Subtask 4.06, Regional Passenger Rail Planning and Evaluation Process Development)
- VIII. Overview of Work Program Funding (update Exhibit VIII-2 to reflect the movement of \$60,000 TPF programmed for F2022 to FY2023 in Subtask 5.03, Land-use/
 Transportation Initiatives, to support continued work activities on the Regional Mixed-use Development Study)
- VIII. Overview of Work Program Funding (update Exhibit VIII-3 to reflect use of \$53,000 local funds in addition to Surface Transportation Block Grant Program funds for the bicycle-pedestrian count equipment referenced in Subtask 5.03 above and update description to reflect equipment, technology upgrades, and maintenance in addition to replacement batteries)

The following modifications have previously been approved by the Regional Transportation Council and are now being incorporated into the Unified Planning Work Program:

5.09 Regional Aviation Planning and Education – Aviation Education Integration and Outreach, and Regional Aviation System Planning (add \$240,000 Regional Transportation Council Local funds to support continued activities related to aviation education, system planning, and unmanned aircraft systems)

Please contact Vercie Pruitt-Jenkins at (817) 608-2325 or VPruitt-Jenkins@nctcog.org or me at (817) 695-9242 or valexander@nctcog.org if you have any questions or comments regarding these proposed modifications to the FY2022 and FY2023 UPWP prior to the Regional Transportation Council meeting. Your approval of these modifications will be requested at the meeting, as well as your direction for staff to administratively amend the Transportation Improvement Program and other administrative/planning documents, as appropriate, to reflect the approved modifications.

vpj Attachment

AMENDMENT #3 TO THE FY2022 AND FY2023 UNIFIED PLANNING WORK PROGRAM

3.02 Regional Air Quality Planning

Rider 7 Air Quality Planning Activities

Other Funding Sources

NCTCOG received funding from the Texas Commission on Environmental Quality (TCEQ) to carry out eligible air quality planning activities under Rider 7 of the TCEQ's legislative appropriation. Activities will include assessment of fleet vehicle emissions and monitoring of air quality using mobile sensing equipment in Hood and Hunt counties. University assistance will be used. Work will begin in FY2022 and be ongoing throughout FY2023. Anticipated products include:

- Quantification of emissions reductions that could be achieved through fleet vehicle replacement activities;
- Mobile source technical analysis to enhance state-of-the-practice; and
- Final report with results of project work.

3.04 Public Transportation Planning

Regional Public Transportation Coordination

Transportation Planning Funds

This planning activity is ongoing throughout both FY2022 and FY2023, supporting activities that further a coordinated and seamless public transportation system. This activity includes the Access North Texas Plan, which outlines coordination goals, policies, and strategies to move the North Central Texas region toward more coordinated, efficient, and seamless transportation services. Other initiatives include analyzing the availability and viability of accessible transportation options for vulnerable rural populations, providing planning assistance to partner agencies as they implement identified strategies and recommendations and gathering data on the implementation of micro-transit and on-demand services to improve transportation planning in the region. Regional coordination activities will primarily focus on the counties that comprise the Metropolitan Planning Area. Coordination with surrounding areas will be included based on the impact that public transportation connections have within the planning area boundary. University assistance will be utilized. Anticipated products include:

- An adopted update to the Access North Texas Plan;
- Implemented coordination strategies identified in the Access North Texas Plan:
- Developing transit options for the transportation needs of the disadvantaged, including lowincome, seniors, and individuals with disabilities, to increase opportunities and access to public transportation;
- University Partnership Program report related to the implementation of micro-transit and ondemand services;

- University Partnership Program final report assessing the availability and viability of transportation options for vulnerable rural populations especially as it relates to employment, medical care, and recreation access;
- Coordination meetings that engage and ensure disadvantaged populations are included in planning efforts; and
- Support for transit system improvements resulting in seamless regional connectivity.

5.03 Land-Use/Transportation Initiatives

Bicycle and Pedestrian Planning

Other Funding Sources

The focus of this element during FY2022 and FY2023 is to assist in developing, educating on, and promoting bicycle and pedestrian mobility and safety throughout the region. Utilizing Surface Transportation Block Grant Program funds, **local funds**, and Transportation Development Credits, staff will plan facilities for active transportation modes; support and provide technical assistance to local governments and the Bicycle and Pedestrian Advisory Committee (BPAC); and advance general data collection, mapping, and a regional bicycle and pedestrian count program. Consultant assistance may be utilized. Staff will also develop and provide public education and information related to safety, accessibility, design, and economic impacts of bicycle and pedestrian facilities. Staff will also manage the updated Regional Safety Campaign: Look Out Texans. Anticipated products include:

VIII. Overview of Work Program Funding

Proposed Budget

This section summarizes the budget for the FY2022 and FY2023 UPWP. Financial support for FY2022 and FY2023 will be provided from a number of sources, including the Federal Highway Administration, the Federal Transit Administration, the Environmental Protection Agency, the Department of Energy, the Department of Defense, the Texas Department of Transportation, the North Texas Tollway Authority, and the Texas Commission on Environmental Quality. In addition, various local sources will be acquired to assist in the funding of this program.

The US Department of Transportation provides funds through programs of the Federal Highway Administration (FHWA) and the Federal Transit Administration (FTA). Both FHWA PL 112 and

FTA 5303 funds are provided annually to MPOs to support metropolitan regional transportation planning activities based on an 80 percent federal/20 percent local match requirement. The Texas Department of Transportation will provide the 20 percent match for the FHWA 112 and FTA 5303 funds for FY2022 and FY2023 to the MPO to carry out the UPWP in the form of Transportation Development Credits. These Transportation Development Credits are provided by metropolitan areas building toll roads and are used on a Statewide basis to provide the match funds needed for all Metropolitan Planning Organizations. The FY2022 and FY2023 FHWA and FTA funding levels reflected in this program are summarized in Exhibit VIII-1. The formula-based FHWA PL 112 allocation to the UPWP for the Dallas-Fort Worth Metropolitan Area is \$8,463,215 \$8,620,715 in FY2022 and \$8,463,215 in FY2023 for a two-year total of \$16,926,430 \$17,083,930. The FTA 5303 funding is \$3,110,814 in FY2022 and \$3,110,814 in FY2023 for a two-year total of \$6,221,628. An estimated balance of \$4,774,364 in unexpended/unobligated FHWA PL 112 funding will be available from the FY2021 authorization. Each of these funding amounts is incorporated by source agency into the Work Program by task and subtask. Total FHWA PL 112 and FTA 5303 funding for the FY2022 and FY2023 UPWP is estimated at \$27,922,422 \$28,079,922. Transportation Planning Funds in the amount of \$25,496,000 \$26,103,500 have been programmed and allocated to each of the UPWP subtasks as shown in Exhibit VIII-2. These programmed funds include the FTA 5303 allocation of \$6,221,628, the estimated FY2021 FHWA PL 112 fund balance of \$4,774,364, and \$14,500,008 \$15,107,508 of Fiscal Years 2022 and 2023 FHWA PL 112 funding. The remaining balance of Fiscal Years 2022 and 2023 FHWA PL 112 funds of \$2,426,422 \$1,976,422 is anticipated to be carried over to Fiscal Year 2024.

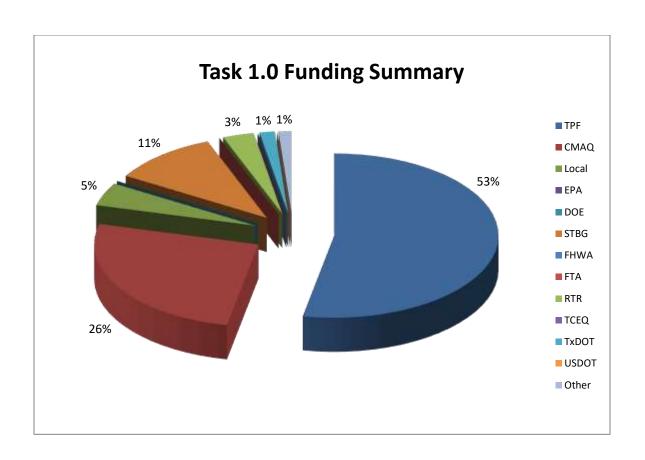
<u>EXHIBIT VIII-3</u> Anticipated Equipment/Software Purchases/Leases

Quantity	Description	Estimated Price	Funding Source	Subtask
70	Microcomputer systems (desktops, portable, tablet)	\$175,000	RTC Local	1.04
4	Laser printers and image scanners for network group usage	\$25,000	RTC Local	1.04
40	Voice-over-Internet-Protocol (VoIP) phone devices, including accessories such as microphones for conference phones or hands-free devices.	\$15,800	RTC Local	1.04
	Other computer hardware items, replacements, accessories, and upgrades (for example, docking stations, headsets, hard drives, additional RAM, projectors, video cards, network cabling, warranty extensions)	\$10,000	TPF	1.04
	Other computer hardware items, replacements, accessories, and upgrades (for example, docking stations, headsets, hard drives, additional RAM, projectors, monitors/televisions, video cards, network cabling, warranty extensions)	\$30,000	RTC Local	1.04
	Licenses to traffic simulation and assignment software packages (two "TransModeler" and one "DTA" dynamic)	\$6,000	TPF	1.04
	Two years of software support by Caliper and specific renewal for 50 TransCAD licenses	\$150,000	TPF	1.04
	Software purchases/upgrades (for example, the current or higher versions of SmartSheet and Adobe licenses), software/services, cable service, application subscriptions, advanced mapping/presentation software, and software support renewals	\$88,000	TPF	1.04
	Web-based traffic count reporting software, including annual maintenance and support	\$16,000	TPF	1.04
	Video equipment and supplies, and air cards	\$9,000	TPF	1.04
	Audio/video equipment, and technology updates and maintenance for the Transportation Department meeting rooms	\$50,000	RTC Local	1.04

Quantity	Description	Estimated Price	Funding Source	Subtask
	Audio/video equipment, and technology updates and maintenance for the Transportation Council Room	\$124,000	RTC Local	1.02
	Video/web hosting services	\$22,000	TPF	1.02
	Bicycle-pedestrian count equipment (equipment, technology upgrades, maintenance, and replacement batteries)	\$10,000 \$53,000	STBG Local	5.03
	Public involvement subscriptions	\$160,000	TPF	1.01
	Outreach and educational subscriptions	\$25,000	CMAQ	1.01
	Communications outreach tools (i.e., photo storage, Getty images, Survey Monkey, campaign analysis software, Constant Contact)	\$130,000	Allocation	1.01
	Legislation monitoring software (i.e., Telicon)	\$5,000	TPF	1.01
	Visualization software	\$20,000	CMAQ	1.01
	Data loggers	\$10,000	STBG	3.03
	MAPP vehicle tracking technology	\$88,000	STBG	5.05
	Predictive crash analysis software	\$100,000	STBG	5.08
	Traffic and travel data purchase	\$100,000	STBG/TxDOT	2.02

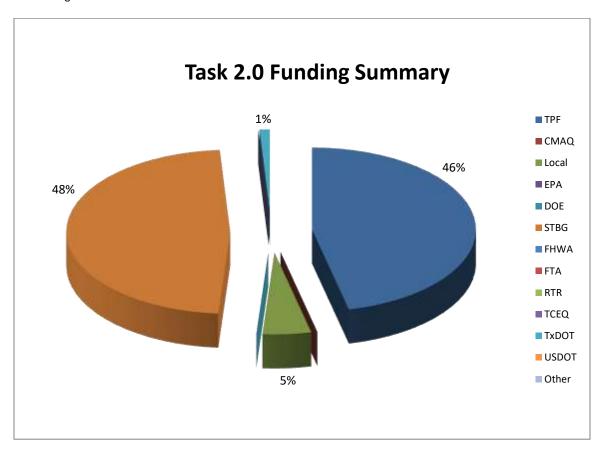
Subtask	TPF ¹	Additional Funding		Total
		Amount	Source	
1.01	\$4,372,900			
		\$2,913,900	CMAQ	
		\$4,000	NCTCOG Local	
		\$245,000	STBG	
Subtotal				\$7,535,800
1.02	\$819,100			
		\$208,400	Local	
		\$119,800	NCTCOG Local	
		\$267,500	STBG	
Subtotal				\$1,414,800
1.03				
		\$6,000	Local	
		\$20,000	NCTCOG Local	
		\$345,300	RTR	
Subtotal				\$371,300
1.04	\$765,200			
		\$675,000	STBG	
		\$295,800	Local	
		\$168,750	TXDOT	
Subtotal				\$1,904,750
Total	\$5,957,200	\$5,269,450		\$11,226,650

¹ Transportation Planning Funds (TPF) includes both FHWA PL-112 and FTA Section 5303 funds. TxDOT will apply Transportation Development Credits sufficient to provide the match for FHWA PL-112 and FTA Section 5303 programs. As the credits reflect neither cash nor person hours, they are not reflective in the funding tables.



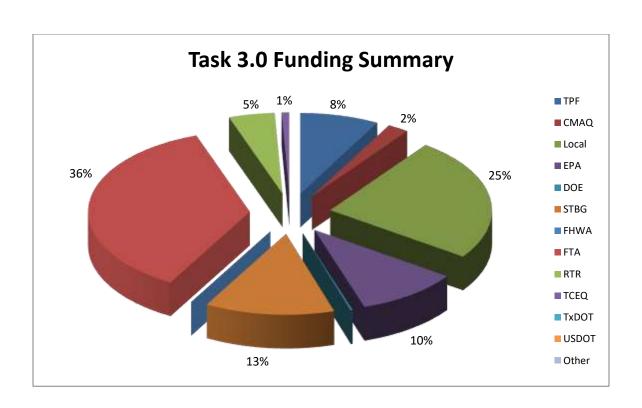
Subtask	TPF ¹	Additiona	Total	
		Amount	Source	
2.01	\$1,922,800			
		\$3,423,500	STBG	
		\$373,000	Local	
Subtotal				\$5,719,300
2.02	\$463,400			
		\$319,000	STBG	
		\$79,800	TxDOT	
Subtotal				\$862,200
2.03	\$1,244,900			
Subtotal				\$1,244,900
Total	\$3,631,100	\$4,195,300		\$7,826,400

¹ Transportation Planning Funds (TPF) includes both FHWA PL-112 and FTA Section 5303 funds. TxDOT will apply Transportation Development Credits sufficient to provide the match for FHWA PL-112 and FTA Section 5303 programs. As the credits reflect neither cash nor person hours, they are not reflective in the funding tables.



Subtask	TPF ¹	Additional Funding		Total
		Amount	Source	
3.01	\$2,899,200			
		\$1,183,300	RTR	
		\$918,200	STBG	
Subtotal				\$5,000,700
3.02	\$1,078,700			
		\$270,000	TCEQ	
Subtotal				\$1,348,700
3.03				
		\$1,530,600	CMAQ	
		\$137,500	DOE	
		\$7,402,250	EPA	
		\$12,300	FHWA	
		\$16,280,279	Local	
		\$6,562,000	STBG	
		\$275,000	TCEQ	
Subtotal				\$32,199,929
3.04	\$1,705,900			·
		\$976,600	FTA	
		\$816,800	STBG	
Subtotal				\$3,499,300
3.05				<i>+-,</i> ,
		\$25,256,050	FTA	
		\$1,459,400	Local	
		\$2,136,000	RTR	
		\$1,000,000	STBG	
Subtotal				\$29,851,450
Total	\$5,683,800	\$66,216,279		\$71,900,079

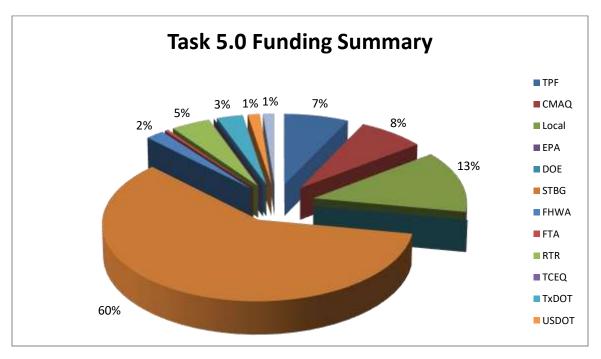
¹ Transportation Planning Funds (TPF) includes both FHWA PL-112 and FTA Section 5303 funds. TxDOT will apply Transportation Development Credits sufficient to provide the match for FHWA PL-112 and FTA Section 5303 programs. As the credits reflect neither cash nor person hours, they are not reflective in the funding tables.



Subtask	TPF ¹	Additional Funding		Total
		Amount	Source	
5.01	\$1,376,400			
		\$178,400	Local	
		\$50,000	NTTA	
		\$3,455,000	RTR	
		\$15,575,400	STBG	
		\$73,600	TxDOT	
Subtotal				\$20,708,800
5.02	\$1,319,600			
		\$149,000	RTR	
Subtotal				\$1,468,600
5.03	\$973,700			
		\$400,000	FTA	
		\$693,300	Local	
		\$7,626,200	STBG	
Subtotal				\$9,693,200
5.04	\$194,700			
		\$151,200	STBG	
Subtotal				\$345,900
5.05	\$1,296,200			
		\$7,093,400	CMAQ	
		\$2,000,000	FHWA 	
		\$5,404,180	Local	
		\$603,000	RTR	
		\$8,549,400	STBG	
		\$1,676,700	TXDOT	# 00 000 000
Subtotal				\$26,622,880
5.06		Φο οοο οοο	1 1	
		\$2,008,000	Local	
		\$8,049,900 \$1,297,000	STBG USDOT	
Subtotal		Ψ1,231,000	00001	\$11,354,900
5.07	\$63,500			ψ,σσ.ι,σσ
Subtotal	ψου,σου			\$63,500
5.08	\$633,900			Ψ00,000
0.00	Ψ000,000	\$15,800	Local	
		\$952,300	STBG	
Subtotal		ψ00 2 ,000	0.20	\$1,602,000

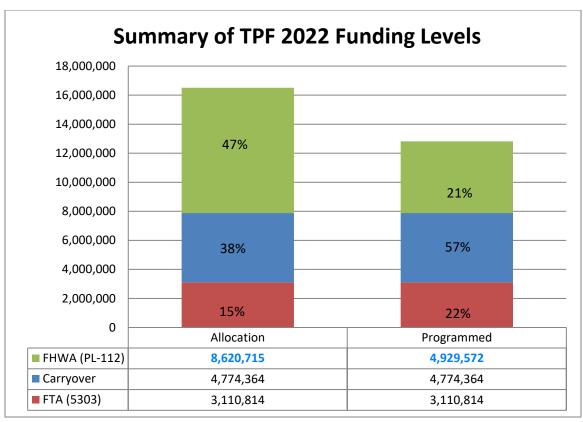
Subtask	TPF ¹	Additional Funding		Total
		Amount	Source	
5.09	\$125,900			
		\$819,400	Local	
Subtotal				\$945,300
5.10	\$193,000			
		\$1,171,100	DOD	
		\$496,500	Local	
Subtotal				\$1,860,600
5.11	\$688,400			
		\$186,600	Local	
		\$15,799,800	STBG	
		\$1,036,600	TXDOT	
Subtotal				\$17,711,400
5.12				
		\$281,800	Local	
Subtotal				\$281,800
5.13				
		\$2,496,000	Local	
Subtotal				\$2,496,000
Total	\$6,865,300	\$88,289,580	•	\$95,154,880

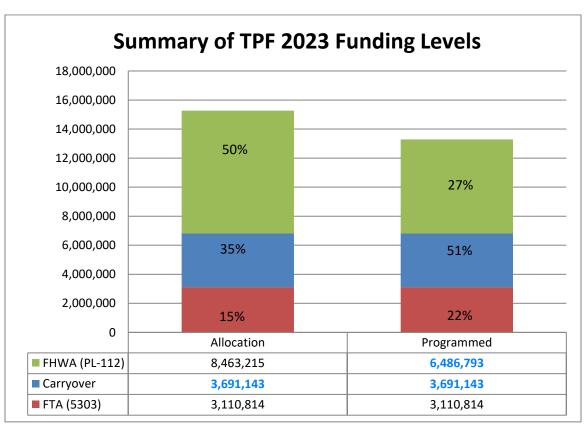
¹ Transportation Planning Funds (TPF) includes both FHWA PL-112 and FTA Section 5303 funds. TxDOT will apply Transportation Development Credits sufficient to provide the match for FHWA PL-112 and FTA Section 5303 programs. As the credits reflect neither cash nor person hours, they are not reflective in the funding tables.



<u>EXHIBIT VIII-1</u> FY2022 AND FY2023 TPF PROGRAMMING SUMMARY

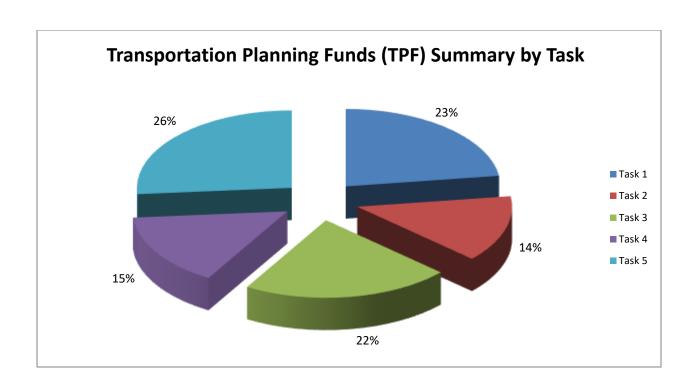
	FY	/2022	F۱	/2023
	Allocation	Programmed	Allocation	Programmed
FTA Section 5303	3,110,814	3,110,814	3,110,814	3,110,814
FHWA (PL-112)				
Carryover	4,774,364	4,774,364	3,691,143	3,691,143
New Allocation	8,620,715	4,929,572	8,463,215	6,486,793
Total TPF	16,505,893	12,814,750	15,265,172	13,288,750
Carryover		3,691,143		1,976,422
Two-Year Totals				
FTA Section 5303 FHWA PL-112	6,221,628 21,858,294			
Total	28,079,922			
Programmed	26,103,500			
Carryover	1,976,422			





<u>EXHIBIT VIII-2</u> FY2022 AND FY2023 ALLOCATION OF TRANSPORTATION PLANNING FUNDS

Culatable	Subtask Title			
Subtask		FY2022	FY2023	Total
1.01	Community Outreach	\$2,086,000	\$2,286,900	\$4,372,900
1.02	Program and Policy Administration	\$507,250	\$311,850	\$819,100
1.03	Fiscal Management and Information Systems	\$0	\$0	\$0
1.04	Computer System Applications and Data Management	\$455,100	\$310,100	\$765,200
	Task 1.0	\$3,048,350	\$2,908,850	\$5,957,200
2.01	Travel Forecasting Support	\$929,900	\$992,900	\$1,922,800
2.02	Transportation Data Development	\$251,200	\$212,200	\$463,400
2.03	Demographic Data and Forecasts	\$690,600	\$554,300	\$1,244,900
	Task 2.0	\$1,871,700	\$1,759,400	\$3,631,100
3.01	Transportation Project Programming	\$1,399,900	\$1,499,300	\$2,899,200
3.02	Regional Air Quality Planning	\$592,700	\$486,000	\$1,078,700
3.03	Air Quality Management and Operations	\$0	\$0	\$0
3.04	Public Transportation Planning	\$808,600	\$897,300	\$1,705,900
3.05	Transit Management and Operations	\$0	\$0	\$0
	Task 3.0	\$2,801,200	\$2,882,600	\$5,683,800
4.01	Metropolitan Transportation Planning	\$1,118,700	\$1,371,300	\$2,490,000
4.02	Coordination of Transportation and Environmental Planning Processes	\$256,300	\$270,900	\$527,200
4.03	Ensuring Equity, Nondiscrimination and Environmental Justice in MPO Planning/Program Activities	\$213,900	\$200,000	\$413,900
4.04	Performance Based Planning & Coordination	\$167,900	\$168,900	\$336,800
4.05	Understanding Public Return on Investment for Transportation Funding	\$52,600	\$45,600	\$98,200
4.06	Regional Passenger Rail Planning and Evaluation Process Development	\$54,400	\$45,600	\$100,000
	Task 4.0	\$1,863,800	\$2,102,300	\$3,966,100
5.01	Regional Transportation Studies	\$616,700	\$759,700	\$1,376,400
5.02	Subarea Studies and Local Government Assistance	\$583,400	\$736,200	\$1,319,600
5.03	Land-Use/Transportation Initiatives	\$444,400	\$529,300	\$973,700
5.04	Transportation Asset Management	\$93,000	\$101,700	\$194,700
5.05	Congestion Management Planning and Operations	\$666,200	\$630,000	\$1,296,200
5.06	Regional Freight Planning	\$0	\$0	\$0
5.07	Transportation System Security and Emergency Preparedness	\$31,600	\$31,900	\$63,500
5.08	Roadway and Railroad Safety	\$316,400	\$317,500	\$633,900
5.09	Regional Aviation Planning and Education	\$62,600	\$63,300	\$125,900
5.10	Regional Military and Community Coordination	\$88,000	\$105,000	\$193,000
5.11	Transportation Technology and Innovation Program	\$327,400	\$361,000	\$688,400
5.12	Red River Navigation System Feasibilty Study	\$0	\$0	\$0
5.13	North Texas Center for Mobility Technologies	\$0	\$0	\$0
	Task 5.0	\$3,229,700	\$3,635,600	\$6,865,300
	FUNDING TOTALS	\$12,814,750	\$13,288,750	\$26,103,500



<u>EXHIBIT VIII-4</u> FY2022 AND FY2023 UPWP FUNDING SUMMARY

Funding Source	Task 1.0 Administration	Task 2.0 Data Development	Task 3.0 Short Range Planning	Task 4.0 Metropolitan Transportation Planning	Task 5.0 Special Studies	Total
FTA Activities	44.21.00	44.22.00	44.24.00	44.23.01	44.23.02	
			44.25.00		44.24.00	
					44.22.00	
					44.27.00	
TPF ¹	\$5,957,200	\$3,631,100	\$5,683,800	\$3,966,100	\$6,865,300	\$26,103,500
CMAQ	\$2,913,900	\$0	\$1,530,600	\$0	\$7,093,400	\$11,537,900
DOD	\$0	\$0	\$0	\$0	\$1,171,100	\$1,171,100
DOE	\$0	\$0	\$137,500	\$0	\$0	\$137,500
EPA	\$0	\$0	\$7,402,250	\$0	\$0	\$7,402,250
FHWA	\$0	\$0	\$12,300	\$0	\$2,000,000	\$2,012,300
FTA	\$0	\$0	\$26,232,650	\$270,000	\$400,000	\$26,902,650
Local	\$510,200	\$373,000	\$17,739,679	\$688,810	\$12,579,980	\$31,891,669
NCTCOG Local	\$143,800	\$0	\$0	\$0	\$0	\$143,800
NTTA	\$0	\$0	\$0	\$0	\$50,000	\$50,000
RTR	\$345,300	\$0	\$3,319,300	\$814,600	\$4,207,000	\$8,686,200
STBG	\$1,187,500	\$3,742,500	\$9,297,000	\$3,460,000	\$56,704,200	\$74,391,200
TCEQ	\$0	\$0	\$545,000	\$0	\$0	\$545,000
TxDOT	\$168,750	\$79,800	\$0	\$0	\$2,786,900	\$3,035,450
USDOT	\$0	\$0	\$0	\$0	\$1,297,000	\$1,297,000
Subtotal	\$11,226,650	\$7,826,400	\$71,900,079	\$9,199,510	\$95,154,880	\$195,307,519

¹ Transportation Planning Funds (TPF) includes both FHWA PL-112 and FTA Section 5303 funds. TxDOT will apply Transportation Development Credits sufficient to provide the match for FHWA PL-112 and FTA Section 5303 programs. As the credits reflect neither cash nor person hours, they are not reflective in the funding tables.

Combined Transportation Planning Funds ² Estimated Unexpended Carryover TOTAL TPF:

\$23,305,558.00 \$4,774,364.00 \$28,079,922.00

² Estimate based on prior years' authorizations

