
# **North Central Texas Council of Governments**

# Federal Financial Assistance Reports

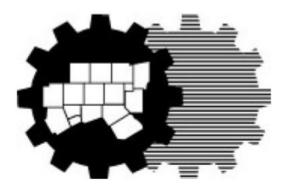




Fiscal Year Ended September 30, 2019

# NORTH CENTRAL TEXAS COUNCIL OF GOVERNMENTS FEDERAL SINGLE AUDIT REPORT

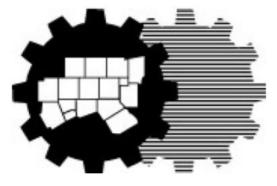
For the Year Ended September 30, 2019



North Central Texas
Council of Governments

# NORTH CENTRAL TEXAS COUNCIL OF GOVERNMENTS TABLE OF CONTENTS

_	Page
Report of Independent Auditors on Internal Control Over Financial Reporting and on Compliance and Other Matters Based on an Audit of Financial Statements Performed in Accordance With <i>Government Auditing Standards</i>	1
Report of Independent Auditors on Compliance for Each Major Federal Program; Report on Internal Control over Compliance; and Report on Schedule of Expenditures of Federal Awards Required by the <i>Uniform Guidance</i>	3
Schedule of Findings and Questioned Costs	6
Schedule of Expenditures of Federal Awards	8
Notes to Schedule of Expenditures of Federal Awards	14
Summary Schedule of Prior Audit Findings	16
Corrective Action Plan	17



North Central Texas
Council of Governments





whitleypenn.com

# REPORT OF INDEPENDENT AUDITORS ON INTERNAL CONTROL OVER FINANCIAL REPORTING AND ON COMPLIANCE AND OTHER MATTERS BASED ON AN AUDIT OF FINANCIAL STATEMENTS PERFORMED IN ACCORDANCE WITH GOVERNMENT AUDITING STANDARDS

To the Members of the Executive Board North Central Texas Council of Governments Arlington, Texas

We have audited, in accordance with the auditing standards generally accepted in the United States of America and the standards applicable to financial audits contained in *Government Auditing Standards* issued by the Comptroller General of the United States, the financial statements of the governmental activities, the business-type activities, each major fund, and the aggregate remaining fund information of North Central Texas Council of Governments (the "Council"), as of and for the year ended September 30, 2019, and the related notes to the financial statements, which collectively comprise the Council's basic financial statements and have issued our report thereon dated February 21 2020.

### **Internal Control over Financial Reporting**

In planning and performing our audit of the financial statements, we considered the Council's internal control over financial reporting (internal control) to determine the audit procedures that are appropriate in the circumstances for the purpose of expressing our opinions on the financial statements, but not for the purpose of expressing an opinion on the effectiveness of the Council's internal control. Accordingly, we do not express an opinion on the effectiveness of the Council's internal control.

A deficiency in internal control exists when the design or operation of a control does not allow management or employees, in the normal course of performing their assigned functions, to prevent, or detect and correct misstatements on a timely basis. A material weakness is a deficiency, or a combination of deficiencies, in internal control, such that there is a reasonable possibility that a material misstatement of the entity's financial statements will not be prevented, or detected and corrected, on a timely basis. A significant deficiency is a deficiency, or a combination of deficiencies, in internal control that is less severe than a material weakness, yet important enough to merit attention by those charged with governance.

Our consideration of internal control was for the limited purpose described in the first paragraph of this section and was not designed to identify all deficiencies in internal control that might be material weaknesses or significant deficiencies. Given these limitations, during our audit we did not identify any deficiencies in internal control that we consider to be material weaknesses. However, material weaknesses may exist that have not been identified.



# **Compliance and Other Matters**

As part of obtaining reasonable assurance about whether the Council's financial statements are free of material misstatement, we performed tests of its compliance with certain provisions of laws, regulations, contracts, and grant agreements, noncompliance with which could have a direct and material effect on the determination of financial statement amounts. However, providing an opinion on compliance with those provisions was not an objective of our audit, and accordingly, we do not express such an opinion. The results of our tests disclosed no instances of noncompliance or other matters that are required to be reported under *Government Auditing Standards*.

### **Purpose of this Report**

The purpose of this report is solely to describe the scope of our testing of internal control and compliance and the results of that testing, and not to provide an opinion on the effectiveness of the entity's internal control or on compliance. This report is an integral part of an audit performed in accordance with *Government Auditing Standards* in considering the entity's internal control and compliance. Accordingly, this communication is not suitable for any other purposes.

Fort Worth, Texas February 21, 2020

Whitley TENN LLP







# REPORT OF INDEPENDENT AUDITORS ON COMPLIANCE FOR EACH MAJOR FEDERAL PROGRAM; REPORT ON INTERNAL CONTROL OVER COMPLIANCE; AND REPORT ON SCHEDULE OF EXPENDITURES OF FEDERAL AWARDS REQUIRED BY THE UNIFORM GUIDANCE

To the Members of the Executive Board North Central Texas Council of Governments Arlington, Texas

# Report on Compliance for Each Major Federal Program

We have audited North Central Texas Council of Governments' (the "Council") compliance with the types of compliance requirements described in the *OMB Compliance Supplement* that could have a direct and material effect on each of the Council's major federal programs for the year ended September 30, 2019. The Council's major federal programs are identified in the summary of auditor's results section of the accompanying schedule of findings and questioned costs.

### Management's Responsibility

Management is responsible for compliance with federal statutes, regulations, and the terms and conditions of its federal awards applicable to its federal programs.

### **Auditor's Responsibility**

Our responsibility is to express an opinion on compliance for each of the Council's major federal programs based on our audit of the types of compliance requirements referred to above. We conducted our audit of compliance in accordance with auditing standards generally accepted in the United States of America; the standards applicable to financial audits contained in *Government Auditing Standards*, issued by the Comptroller General of the United States and the requirements of Title 2 U.S. *Code of Federal Regulations* Part 200, *Uniform Administrative Requirements, Cost Principles, and Audit Requirements for Federal Awards (Uniform Guidance)*. Those standards and the *Uniform Guidance* require that we plan and perform the audit to obtain reasonable assurance about whether noncompliance with the types of compliance requirements referred to above that could have a direct and material effect on a major federal program occurred. An audit includes examining, on a test basis, evidence about the Council's compliance with those requirements and performing such other procedures as we considered necessary in the circumstances.

We believe that our audit provides a reasonable basis for our opinion on compliance for each major federal program. However, our audit does not provide a legal determination of the Council's compliance.



### **Opinion on Each Major Federal Program**

In our opinion, the Council complied, in all material respects, with the compliance requirements referred to above that could have a direct and material effect on each of its major federal programs for the year ended September 30, 2019.

# **Report on Internal Control over Compliance**

Management of the Council is responsible for establishing and maintaining effective internal control over compliance with the types of compliance referred to above. In planning and performing our audit of compliance, we considered the Council's internal control over compliance with the types of requirements that could have a direct and material effect on each major federal program to determine the auditing procedures that are appropriate in the circumstances for the purpose of expressing an opinion on compliance and to test and report on internal control over compliance in accordance with the *Uniform Guidance*, but not for the purpose of expressing an opinion on the effectiveness of internal control over compliance. Accordingly, we do not express an opinion on the effectiveness of the Council's internal control over compliance.

A deficiency in internal control over compliance exists when the design or operation of a control over compliance does not allow management or employees, in the normal course of performing their assigned functions, to prevent, or detect and correct, noncompliance with a type of compliance requirement of a federal program on a timely basis. A material weakness in internal control over compliance is a deficiency, or combination of deficiencies, in internal control over compliance, such that there is a reasonable possibility that material noncompliance with a type of compliance requirement of a federal program will not be prevented, or detected and corrected, on a timely basis. A significant deficiency in internal control over compliance is a deficiency, or a combination of deficiencies, in internal control over compliance with a type of compliance requirement of a federal program that is less severe than a material weakness in internal control over compliance, yet important enough to merit attention by those charged with governance.

Our consideration of internal control over compliance was for the limited purpose described in the first paragraph of this section and was not designed to identify all deficiencies in internal control that might be material weaknesses or significant deficiencies. We did not identify any deficiencies in internal control over compliance that we consider to be material weaknesses. However, material weaknesses may exist that have not been identified.

The purpose of this report on internal control over compliance is solely to describe the scope of our testing of internal control over compliance and the results of that testing based on the requirements of the *Uniform Guidance*. Accordingly, this report is not suitable for any other purpose.


# Report on Schedule of Expenditures of Federal Awards

We have audited the financial statements of the governmental activities, the business-type activities, each major fund, and the aggregate remaining fund information of the Council as of and for the year ended September 30, 2019, and the related notes to the financial statements, which collectively comprise the Council's basic financial statements. We have issued our report thereon dated February 21 2020, which contained unmodified opinions on those financial statements. Our audit was performed for the purpose of forming our opinions on the financial statements that collectively comprise the basic financial statements. The accompanying Schedule of Expenditures of Federal Awards is presented for purposes of additional analysis as required by the *Uniform Guidance* and is not a required part of the basic financial statements.

Such information is the responsibility of management and was derived from and relates directly to the underlying accounting and other records used to prepare the basic financial statements. The information has been subjected to the auditing procedures applied in the audit of the financial statements and certain other procedures, including comparing and reconciling such information directly to the underlying accounting and other records used to prepare the basic financial statements or to the basic financial statements themselves, and other additional procedures in accordance with auditing standards generally accepted in the United States of America. In our opinion, the Schedule of Expenditures of Federal Awards is fairly stated, in all material respects in relation to the basic financial statements taken as a whole.

Fort Worth, Texas February 21, 2020

Whitley FERN LLP



North Central Texas
Council of Governments

# NORTH CENTRAL TEXAS COUNCIL OF GOVERNMENTS SCHEDULE OF FINDINGS AND QUESTIONED COSTS

For The Year Ended September 30, 2019

# I. Summary of Auditors' Results

T	• •	<b>C</b> 1 1
Hinan	വവ	<b>Statements</b>
I IIIAII	ciai	Diatements

Type of auditors' report issued:

Unmodified

Internal control over financial reporting:

Material weakness(es) identified?

Significant deficiency(ies) identified that are not considered to be material weaknesses?

None reported

Noncompliance material to financial statements noted? No

### Federal Awards

Internal control over major programs:

Material weakness(es) identified?

Significant deficiency(ies) identified that are not considered to be material weaknesses?

None reported

Type of auditors' report issued on compliance with major programs:

Unmodified

Any audit findings disclosed that are required to be reported in accordance with section 2 CFR 200.516(a)?

# Identification of major programs:

Name of Federal Program or Cluster:	<b>CFDA Numbers</b>
Aging Cluster:	
Title III, Part B	93.044
Title III, Part C	93.045
Nutrition Services Incentive Program (NSIP)	93.053
WIOA Cluster:	
WIOA Adult Program	17.258
WIOA Youth Activities	17.259
WIOA Dislocated Worker Formula Grants	17.278
Federal Transit Cluster:	
Transit-Oriented Development (TOD) Planning Grant	20.500
Urbanized Area Formula Program 5307	20.507
Bus Program 5339	20.526
Employment Service Cluster:	
Employment Service	17.207
Dollar Threshold Considered Between Type A and Type B	
Federal Programs	\$2,888,633
Auditee qualified as low-risk auditee?	Yes

SCHEDULE OF FINDINGS AND QUESTIONED COSTS (continued) For The Year Ended September 30, 2019

# II. Financial Statement Findings

None noted

# III. Federal Award Findings and Questioned Costs

None noted

Federal Grantor/Pass-Through Grantor / Program Title	NCTCOG Grant Number	Federal CFDA Number	Contract Number	Total Federal Expenditures	Passed through to Subrecipient Expenditures
U.S. DEPARTMENT OF HEALTH AND HUMAN SEI		110111001			Emperiarianes
CCDF CLUSTER	KVICES				
Pass-Through Texas Workforce Commission:					
CHILDCARE-2019	0800319	93.575	0419CCF000	\$ 15,313,904	\$ 12,636,787
CHILDCARE-2018	0800318	93.575	0418CCF000	6,179,489	5,369,102
CHILDCARE QUALITY - 2019	0802719	93.575	0419CCQ000	1,777,438	-
CCAA-2019	0801619	93.575	0419CAA000	237,425	-
CHILDCARE QUALITY - 2018	0802718	93.575	0418CCQ000	70,289	-
TRS AWARD-2019	0804019	93.575	0419PAQ001	31,062	-
WCI 2019	0803419	93.575	0419WCI000	459	-
CHILDCARE QUALITY - 2020	0802720	93.575	0420CCQ001	310	-
CCAA-2018	0801618	93.575	0418CAA000	(61)	(61)
CHILDCARE-2019	0800319	93.596	0419CCF000	12,399,353	12,399,353
CC LOCAL MATCH-2018	0800418	93.596	0418CCM000	4,919,421	4,919,421
CC LOCAL MATCH-2019	0800419	93.596	0419CCM000	21,858	21,858
CHILDCARE-2018	0800318	93.596	0418CCF000	(993,437)	(993,437)
Pass-Through Texas Workforce Commission, Subtotal				39,957,510	34,353,023
CCDF Cluster, Subtotal				39,957,510	34,353,023
Aging Cluster Pass-Through Health and Human Services Commission					
TITLE IIIB FY19	0300219	93.044	539-16-0002-00001	1,332,274	504,481
TITLE III ADMIN FY 19	0300119	93.044	539-16-0002-00001	205,988	-
TITLE IIIB FY18	0300218	93.044	539-16-0002-00001	197	87
TITLE III ADMIN FY 18	0300118	93.044	539-16-0002-00001	(3,030)	-
TITLE IIIC2 FY 19	0300419	93.045	539-16-0002-00001	2,196,873	2,193,301
TITLE IIIC1 FY19	0300319	93.045	539-16-0002-00001	1,127,924	1,122,462
TITLE III ADMIN FY 19	0300119	93.045	539-16-0002-00001	211,921	-
TITLE IIIC1 FY18	0300318	93.045	539-16-0002-00001	-	-
TITLE IIIC2 FY 18	0300418	93.045	539-16-0002-00001	(30)	(30)
NSIP	0300919	93.053	539-16-0002-00001	670,060	
Pass-Through Health and Human Services Commission	ı, Subtotal			5,742,177	3,820,301
Aging Cluster, Subtotal				5,742,177	3,820,301
TANF Cluster Pass-through Texas Workforce Commission:					
TANF/CHOICE-2019	0801319	93.558	0419TAF000	2,662,892	1,341,810
TANF/CHOICE-2018	0801318	93.558	0418TAN001	260,606	191,939
NCP-2019	0802819	93.558	0419NCP000	197,384	89,467
RAG ES-2019	0801919	93.558	0419WPA000	91,832	91,832
WCI 2019	0803419	93.558	0419WCI000	46,281	-
RAG ES-2018	0801918	93.558	0418WPA000	(6,883)	(6,883)
NCP-2018	0802818	93.558	0418NCP000	(13,930)	(13,930)
Pass-Through Texas Workforce Commission, Subtotal				3,238,182	1,694,235
TANF Cluster, SUBTOTAL				3,238,182	1,694,235

Tederal Grantor/Pass-Through Grantor / Program Title	NCTCOG Grant Number	Federal CFDA Number	Contract Number	Total Federal Expenditures	Passed through to Subrecipient Expenditures
Past-Through Health and Human Services Commission:					
TITLE VII EAP FY 19	0300719	93.041	539-16-0002-00001	\$ 32,453	\$ -
TITLE VII EAP FY 18	0300718	93.041	539-16-0002-00001	-	-
TITLE VII OAG FY 19	0300819	93.042	539-16-0002-00001	109,442	-
TITLE VII OAG FY 18	0300818	93.042	539-16-0002-00001	, -	_
TITLE IIID FY 19	0300519	93.043	539-16-0002-00001	119,451	-
TITLE IIID FY 18	0300518	93.043	539-16-0002-00001	, -	_
TITLE IIIE FY 19	0300619	93.052	539-16-0002-00001	617,121	203,200
TITLE III ADMIN FY 19	0300119	93.052	539-16-0002-00001	88,514	-
TITLE IIIE FY 18	0300618	93.052	539-16-0002-00001	(110)	-
CMS-MIPPA #2	0390019	93.071	539-16-0002-00001	17,296	-
CMS-MIPPA #2	0390019	93.071	539-16-0031-00010	9,676	-
CMS-MIPPA #2	0390018	93.071	539-16-0002-00001	-	-
CMS-MIPPA #2	0390018	93.071	539-16-0031-00010	(169)	-
CMS BASIC	0301119	93.324	539-16-0002-00001	63,553	10,752
CMS BASIC	0301118	93.324	539-16-0002-00001	24,358	947
CMS BASIC	0301117	93.324	539-16-0002-00001	(89)	_
AGING&DISABILITY RESOURCE	0301519	93.791	539-16-0031-00010	77,760	_
AGING&DISABILITY RESOURCE	0301520	93.791	HHS000270200001	1,942	_
Pass-Through Health and Human Services Commission,				1,161,198	214,899
Pass-Through Texas Workforce Commission:					
CHILDCARE-2019	0800319	93.667	0419CCF000	161,198	161,198
CHILDCARE-2019 CHILDCARE-2018	0800319	93.667	0418CCF000	(12,697)	(12,697)
Pass-Through Texas Workforce Commission, Subtotal	0000310	93.007	0416CCF000	148,501	148,501
1 ass-111 ough 1 caus workforce commission, Subtotal				140,301	140,501
Pass-through BBB Educationn Foundation:	0202010	02.040	G1 F2 4 G7 4 G	44.04	
TEXAS SNR MEDICARE PATROL	0302018	93.048	SMPACL18	11,947	
Pass-Through BBB Education Foundation, Subtotal				11,947	
TOTAL U.S. DEPARTMENT OF HEALTH AND HUM	IAN SERVICI	ES		50,259,515	40,230,959
U.S. DEPARTMENT OF TRANSPORTATION					
<b>Highway Planning and Construction Cluster</b>					
Pass-Through Texas Department of Transportation:					
TPF - 2019	07D1Y19	20.205	50-19XF0006	11,581,509	-
REGIONAL AQ INITIATIVES	0783079	20.205	STP 2018(608)MM	1,474,832	-
REG TRIP VANPL TOD FY15	0783071	20.205	STP 1602(680)MM	1,340,294	9,442
AQ MARKETING & EDU. FY17	0782031	20.205	CM 1802(321)	655,262	-
REGIONAL VANPOOL PROGRAM	0783081	20.205	STP 2018(237)MM	623,050	-
REGIONAL AQ INITIATIVES	0783079	20.205	STP 2016(995)MM	562,612	-
AUTO OCC IMPLEMENTATION	0784001	20.205	STP 1802(844)MM	553,929	-
511DFW: TRAVELER INFO SYS	0783078	20.205	STP 2019(524)MM	467,689	-
REGIONAL GOODS MVMT FY13	0783058	20.205	STP 1302(100)MM	377,709	-
PEOPLE MOVER TEST TRACK	0783065	20.205	STP 2015(431)MM	315,057	-
AQ MARKETING & EDU. FY17	0782031	20.205	CM 1702(782)	262,436	-
TRAVEL SURVEY PROGRAM	0783067	20.205	STP 1602(135)MM	256,098	-
HDDV WEIGH INMOTION PILOT	0782033	20.205	CM 2018(288)	244,199	-
REG TRIP VANPL TOD FY15	0783071	20.205	STP 1602(684)MM	234,645	(12,416)
511DFW: TRAVELER INFO SYS	0783078	20.205	STP 2018(381)MM	226,798	(511)
PROJ TRCK FISCAL INFO SYS	0783080	20.205	STP 2018(458)MM	224,157	-
STREAMLINE PROJ DELIVERY	0783069	20.205	STP 1602(219)MM	212,131	-
RTSRP FY15 EASTERN	0782021	20.205	CM 2015(564)	180,941	-
LAND USE TR & BIKE PED	0783083	20.205	STP 2018(243)MM	170,399	-
FIM FY16	0782025	20.205	CM 1602(007)	169,517	(113,373)
LAND USE TR & BIKE PED	0783083	20.205	STP 2019(799)MM	167,292	-

FOR THE TEAR ENDED SEPTEMBER 30, 201	NCTCOG Grant Number	Federal CFDA	Contract Number	Total Federal	Passed through to Subrecipient Expenditures
Pederal Grantor/Pass-Through Grantor / Program Title		Number	Contract Number	Expenditures	Expenditures
Pass-Through Texas Department of Transportation (con	ŕ	20.205	GED 2017/12/13 5	ф. 1 <i>c</i> 1.0 <i>c</i> 7	di di
PLAN/OVRS/IMP INIT.FY16	0783072	20.205	STP 2017(424)MM	\$ 161,065	\$ -
PRELIM ENG VELOWEB TRAIL	0782034	20.205	CM 2019(228)	154,908	-
RTSRP FY15 EASTERN	0782021	20.205	CM 2015(565)	152,405	-
REGIONAL AQ INITIATIVES	0783079	20.205	STP 1702 (785)MM	134,956	-
RTSRP-WESTERN FY2015	0782022	20.205	CM 2015(561)	129,571	-
CORRIDOR STUDIES & CAPITA	0783087	20.205	CM 1802(829)	128,001	-
PRELIMINARY ENG MID/WAX	0782029	20.205	CM 2018(235)	116,999	-
511DFW: TRAVELER INFO SYS	0783078	20.205	STP 1602(006)MM	102,851	-
REGCONG MGMT PLAN & DATA	0783070	20.205	STP 1602(023)MM	102,026	-
MLS: AUTO OCCU DET IMPLE	0782030	20.205	CM 1702(597)	80,000	-
CLEAN FLEET TECHNOLOGIES	0782026	20.205	CM 2017(453)	76,209	-
REG ITS QUAL IMP M&O FY18	0783091	20.205	STP 2019(338)MM	69,640	-
CONG. MGT. OPER FY18	0783089	20.205	STP 1802(841)MM	68,240	-
TRAVEL SURVEY & DATA COLL	0783092	20.205	STP 1802(842)MM	64,349	-
PROJ TRCK FISCAL INFO SYS	0783080	20.205	STP 1702(800)MM	37,928	-
LEGAL/PROCUREMENT/CONTRCT	0783075	20.205	STP 2017(425)MM	33,280	-
SHRP2 PART 2	0780015	20.205	0918-00-264	31,558	-
TRAVEL FORECASTING SUPPOR	0780013	20.205	STP 2016(443)	26,637	-
INCIDENT MGT 2018-2020	0783084	20.205	STP 2018(447)MM	25,692	-
RTSRP-WESTERN FY2015	0782022	20.205	CM 2015(562)	25,376	-
COLLIN CO TRANS INITIATIV	0783073	20.205	STP 2017(429)MM	22,881	-
MCKINNEY M-LINE EXTENSION	0783086	20.205	STP 1802(815)MM	13,609	-
INVEST ROUND 3	0780014	20.205	STP 1702(758)	13,223	-
IDLE FREE SCHOOL ZONES	0782027	20.205	CM 1502(493)	10,218	-
AQ REVOLVING LOAN FY17	0782032	20.205	CM 1702(684)	8,515	-
AV: PROVING GROUND IH30	0783088	20.205	STP 2019(319)MM	7,590	-
STREAMLINE PROJ DELIVERY	0783069	20.205	STP 1602(218)MM	7,119	-
AQ ALT FUEL VEHICLE	0783074	20.205	CM 1501(492)	6,107	-
REG ITS QUAL IMP M&O FY18	0783091	20.205	STP 2019(339)MM	4,716	-
PHASE V RTSRP	0782036	20.205	CM1802(1830)	4,047	-
EJ STUDY FOR TOLL ROADS	0783076	20.205	STP 1602(681)MM	2,371	-
AV MULTIPURPOSE DSGN/DEV	0783090	20.205	STP 1802(843)MM	2,125	-
REGIONAL GOODS MOVEMENT	0783094	20.205	STP 2020(406)MM	595	-
CONGESTION MGMT. FY16	0783068	20.205	STP 1602(243)MM	384	-
TPF - 2018	07D1Y18	20.205	50-18XF0006	(8,934)	
Pass-Through U.S. Texas Department of Transportation	ı, Subtotal			22,116,813	(116,858)
Highway Planning and Construction Cluster, Subtotal				22,116,813	(116,858)
Federal Transit Cluster					
Direct Federal Transit Administration:					
FTA TOD PL GRANT	0714001	20.500	TX-2017-020-01	628,830	-
FTA - 5307 FY 2016	071116A	20.507	TX-2016-033-00	1,292,034	718,893
FTA 5307 FY 2017	0711Y17	20.507	TX-2017-058-00	1,124,520	835,328
FTA 5307 FY 2018	0711Y18	20.507	TX-2019-034-00	582,149	582,149
FTA 5307 FY2014 (PART 3)	071114B	20.507	TX-2018-042-00	417,766	414,591
DFWIA_FY145307PT2	071114A	20.507	TX-2016-027-00	129,470	129,470
5307 FY2015 GRANT AMENDME	071115A	20.507	TX-2016-024-00	108,128	108,128
FTA 5307 FY2014	0711Y14	20.507	TX-90-Y071-01	29,871	29,871
FTA - 5307 FY 2015	0711Y15	20.507	TX-90-Y135-01	18,696	18,696
5307 FY12	0711Y12	20.507	TX-90-X980-01	11,799	-
FTA 5307 FY2013	0711Y13	20.507	TX-90-Y040-00	2,474	2,474
FTA 5339 BUS & FAC FY16	0719Y16	20.526	TX-2016-034-00	27,946	-
FTA 5339 BUS & FAC FY15	0719Y15	20.526	TX-2016-023-00	23,173	
Direct Federal Transit Administration, Subtotal				4,396,856	2,839,600
Federal Transit Cluster, Subtotal				4,396,856	2,839,600

Cauta   Caut		NCTCOG	Federal			Passed through
Transi Service Frograms Cluster		Grant			<b>Total Federal</b>	•
Fire-Sailor Petro Birolis (FFA-518) (FF208)         0.718Y18         0.513         TX.2016-002-02         31.548         2.124,80           FFA-5130 FART2         0.718Y18         0.513         TX.2016-002-02         31.549         2.04,80           FFA-510 FUNDS FY16         0.718Y16         20.513         TX.2016-002-03         31.549         4.00           FFA-510 FUNDS FY18         0.718Y16         20.516         TX.2016-003-00         1.75,000         1.175,000           FFA-510 FUNDS FY18         0.71YY10         20.516         TX.57,000-00         7.90         1.97,000           FFA-520 FUNDS FY18         0.71YY10         20.521         TX.57,000-00         89.166         1.75,000         1.175,000         1.175,000           FFA-520 FUNDS FY16         0.71YY10         20.521         TX.57,000-00         89.166         1.75,700         1.075,000         1.175,000	Federal Grantor/Pass-Through Grantor / Program Title	Number	Number	Contract Number	Expenditures	Expenditures
PIA - STID PEZOLE   071815	9					
PT15-510 PMRT2						
PTA-S310 FUNDS F116						
PTA-5310 PCND PTA'S 10 PCND						
PARE						
MARC					- ,	*
PTA - JARC						
FATA NEW FREEDOM   0712Y08   20.521   TX.57.X009-00   89.166   89.166   PTA NEW FREEDOM 2012   20.521   TX.57.X003-00   2.423.570   2.106.070   Transi Services Programs Cluster, Subtoals   2.0933   DTH-6115G00005   4.205   TX.57.X010-001   4.205   TX.57.X010-00						
Process						
Priest Federal Transit Administration, Subtotal   Transit Services Programs Cluster, Subtotal   Transit Services Programs Cluster   Transit Services   Transit Serv						
Transit Services Programs Cluster, Subtotal   Services Programs Cluster, Subtotal   Sust Schools Product   To 780011   20.933   DTFH6115000005   4.205   Services   Sust Schools Product   To 780011   20.933   DTFH6115000005   4.205   Services   Services   Sust Schools Product   Services   Services   Sust Schools Product   Services		0/12112	20.521	1X-5/-X043-01		
Direct Federal Highway Administration:   SUST SCHOOLS PRODECT   078001   20.933   DTFH6115G00005   4.205						
Direct Federal Transit Administration:	Transit Services Programs Cluster, Subtotal				2,423,570	2,106,097
Price   Federal Transit Administration:   TRANSIT PLANNING STUDY						
TRANSIT PLANNING STUDY	SUST. SCHOOLS PROJECT	0780011	20.933	DTFH6115G00005	4,205	-
Color	Direct Federal Transit Administration:					
No.   No.	TRANSIT PLANNING STUDY	0713001	20.522	TX-39-0001-00	50,644	
WIOA Cluster           Pass-through Texas Workforce Commission:           WIOA ADULT-2019         0800719         17.258         0418WOA000         3.274,720         2,035,692           WCI 2019         0803419         17.258         0419WC1000         15,226	TOTAL U.S. DEPARTMENT OF TRANSPORTATION				28,992,088	4,828,839
WIOA Cluster           Pass-through Texas Workforce Commission:           WIOA ADULT-2019         0800719         17.258         0418WOA000         3.274,720         2,035,692           WCI 2019         0803419         17.258         0419WC1000         15,226	U.S. DEPARTMENT OF LABOR					
WIOA ADULT-2019         0800719         17.258         0418WOA000         3,274,720         2,035,692           WCI 2019         0803419         17.258         0419WC1000         15,226         -           WIOA ADULT-2018         08000118         17.259         0418WOY000         3,001,517         2,142,089           WIOA YOUTH-2019         0800618         17.259         0418WOY000         3,001,517         2,142,089           WIOA YOUTH-2018         0800618         17.259         0419WOY000         410,455         9,2806           WIOA DW-2019         0800618         17.278         0418WOD000         41,69,077         2,569,782           RAPID RESPONSE 2019         0801419         17.278         0418WOR000         42,233         35,103           PAF YOUTH PERFORMANCE-18         0803118         17.278         0418WOR000         42,233         35,103           RAPID RESPONSE 2020         0801420         17.278         0418WOR000         3,425         -           WIOA DW-2018         0802018         17.278         0418WOS000         3,425         -           Pass-through Texas Workforce Commission, Subtotal         17.278         0419WOR000         489,265         325,30           REA-2019         0803318         1						
WCI 2019         0803419         17.258         0419WCI000         15,226	Pass-through Texas Workforce Commission:					
WIOA ADULT-2018         0800718         17.258         0417WOA000         2,042         −           WIOA YOUTH-2019         0800619         17.259         0418WOY000         3,001,517         2,142,089           WIOA YOUTH-2020         0800620         17.259         0418WOY000         17,439         −           WIOA YOUTH-2018         0800618         17.259         0417WOY000         17,479         −           WIOA DW-2019         0800819         17.278         0418WOD000         41,69,077         2,569,782           RAPID RESPONSE 2019         0801419         17.278         0418WOR000         42,233         35,103           PAF YOUTH PERFORMANCE-18         0803118         17.278         0418PAF000         29,500         −           RAPID RESPONSE 2020         0801420         17.278         0418WOS000         3,425         −           WIOA DW-2018         0802018         17.278         0418WOS000         3,425         −           Pass-through Texas Workforce Commission, Subtoal         17.278         0418WOS000         3,425         −           WIOA Cluster, Subtotal         17.225         0419REA000         48,9265         325,330           REA-2019         0803319         17.225         0419REA000	WIOA ADULT-2019	0800719	17.258	0418WOA000	3,274,720	2,035,692
WIOA YOUTH-2019         0800619         17.259         0418WOY000         3,001,517         2,142,089           WIOA YOUTH-2020         0800620         17.259         0419WOY001         430,545         92,806           WIOA YOUTH-2018         0800618         17.259         0419WOY000         17,479         −           WIOA DW-2019         0800819         17.278         0418WOR000         41,69,077         2,569,782           RAPID RESPONSE 2019         0801419         17.278         0418WOR000         42,233         35,103           PAF YOUTH PERFORMANCE-18         0803118         17.278         0418WOR000         42,233         35,103           RAPID RESPONSE 2020         0801420         17.278         0418WOR001         16,072         11,964           TEACHER EXTERNSHIP-2018         0802018         17.278         0418WO8000         3,425         −2.2           WIOA DW-2018         0802018         17.278         0419WOR001         16,072         11,964           Pass-through Texas Workforce Commission, Subtata         17.278         0419WOR000         3,425         −2.2           Pass-Through Texas Workforce Commission         17.225         0419REA000         489,265         325,330           REA-2019         0802119	WCI 2019	0803419	17.258	0419WCI000	15,226	-
WIOA YOUTH-2020         0800620         17.259         0419WOY001         430,545         92,806           WIOA YOUTH-2018         0800618         17.259         0417WOY000         17,479         −           WIOA DW-2019         0800819         17.278         0418WOB000         41,69,077         2,569,782           RAPID RESPONSE 2019         0801419         17.278         0418WOR000         42,233         35,103           PAF YOUTH PERFORMANCE-18         0803118         17.278         0418WOR000         42,233         35,103           RAPID RESPONSE 2020         0801420         17.278         0419WOR001         16,072         11,964           TEACHER EXTERNSHIP-2018         0802018         17.278         0418WO8000         3,425         −           WIOA DW-2018         0802018         17.278         0419WOR001         16,072         11,964           Pass-through Texas Workforce Commission, Subtotal         17.278         0419WOR000         2,458         (228)           Pass-Trough Texas Workforce Commission         17.225         0419REA000         489,265         325,302           REA-2019         080318         17.225         0419REA000         44,643         28,677           TAA-2018         0802119         17.245 <td>WIOA ADULT-2018</td> <td>0800718</td> <td>17.258</td> <td>0417WOA000</td> <td>2,042</td> <td>-</td>	WIOA ADULT-2018	0800718	17.258	0417WOA000	2,042	-
WIOA YOUTH-2018         0800618         17.259         0417WOY000         17.479         2.569,782           WIOA DW-2019         0800819         17.278         0418WOD000         4,169,077         2,569,782           RAPID RESPONSE 2019         0801419         17.278         0418WOR000         42,233         35,103           PAF YOUTH PERFORMANCE-18         0803118         17.278         0418WOR001         16,072         11,964           RAPID RESPONSE 2020         0801420         17.278         0418WOS000         3,425         -           WOA DW-2018         0802018         17.278         0418WOS000         3,425         -           WOA Cluster, Subtotal         0800818         17.278         0417WOD000         2,458         (228)           Pass-through Texas Workforce Commission, Subtotal         11.004,294         6,887,208           WOA Cluster, Subtotal         11.004,294         6,887,208           Pass-Through Texas Workforce Commission:           FREA-2019         0803318         17.225         0419REA000         489,265         325,330           REA-2018         0802119         17.245         0419REA000         322,830         290,878           TA-2-2019         080119         <	WIOA YOUTH-2019	0800619	17.259	0418WOY000	3,001,517	2,142,089
WIOA DW-2019         0800819         17.278         0418WOD000         4,169,077         2,569,782           RAPID RESPONSE 2019         0801419         17.278         0418WOR000         42,233         35,103           PAF YOUTH PERFORMANCE-18         0803118         17.278         0418WOR001         16,072         11,064           RAPID RESPONSE 2020         0801420         17.278         0419WOR001         16,072         11,064           WIOA DW-2018         0800818         17.278         0418WOS000         3,425         -           Pass-through Texas Workforce Commission, Subtotal         11,004,294         6,887,208           WIOA Cluster, Subtotal         8080318         17.275         0417WOD000         2,458         (228)           Pass-through Texas Workforce Commission.           TEXAL SUBJECT COMMISSION SUBJECT COMM	WIOA YOUTH-2020	0800620	17.259	0419WOY001	430,545	92,806
RAPID RESPONSE 2019         0801419         17.278         0418WOR000         42,233         35,103           PAF YOUTH PERFORMANCE-18         0803118         17.278         0418PAF000         29,500         -           RAPID RESPONSE 2020         0801420         17.278         0419WOR001         16,072         11,964           WIOA DW-2018         0802018         17.278         0418WOS000         3,425         -           WIOA DW-2018         0800818         17.278         0417WOD000         2,458         (228)           Pass-through Texas Workforce Commission, Subtoal         V         0800818         17.278         0417WOD000         2,458         (228)           Pass-Through Texas Workforce Commission.         V         11,004,294         6,887,208           REA-2019         0803319         17.225         0419REA000         489,265         325,330           REA-2019         0803318         17.225         0418REA000         44,643         28,677           TAA-2019         0802119         17.245         0419TRA000         322,830         290,878           TAA-2018         0802119         17,245         0419RAG000         1,883	WIOA YOUTH-2018	0800618	17.259	0417WOY000	17,479	-
PAF YOUTH PERFORMANCE-18         0803118         17.278         0418PAF000         29,500         1-6           RAPID RESPONSE 2020         0801420         17.278         0419WOR001         16,072         11,964           TEACHER EXTERNSHIP-2018         0802018         17.278         0418WOS000         3,425         -           WIOA DW-2018         080818         17.278         0417WOD000         2,458         0,2280           Pass-through Texas Workforce Commission, Subtotal         17.225         0419REA000         489,265         325,330           REA-2019         0803318         17.225         0419REA000         489,265         325,330           REA-2018         0803318         17.225         0418REA000         446,43         28,677           TAA-2019         0803119         17.245         0418TRA000         322,830         290,878           TAA-2019         080119         17.245         0418TRA000         141,810         131,248           TWC RAG ISAMS-2019         0801719         17.273         0419RAG000         1,883            Pass-Through Texas Workforce Commission.           RAG ES-2019         0801919         17.207         0419WPA000         593,456         (3	WIOA DW-2019	0800819	17.278	0418WOD000	4,169,077	2,569,782
RAPID RESPONSE 2020         0801420         17.278         0419WOR001         16,072         11,964           TEACHER EXTERNSHIP-2018         0802018         17.278         0418WOS000         3,425         −           WIOA DW-2018         0800818         17.278         0417WOD000         2,458         (228)           Pass-through Texas Workforce Commission, Subtotal         11,004,294         6,887,208           WIOA Cluster, Subtotal         8         11,004,294         6,887,208           Pass-Through Texas Workforce Commission.           REA-2019         0803319         17.225         0419REA000         489,265         325,330           REA-2018         0803119         17,225         0419REA000         44,643         28,677           TAA-2019         0802119         17,245         0419TRA000         322,830         290,878           TAA-2018         0802118         17,245         0419RAG000         14,810         131,248           TWC RAG ISAMS-2019         0801719         17,273         0419RAG000         1,883         -           Pass-Through Texas Workforce Commission, Subtotal         17,277         0417NDW000         123,419         99,778           RAG ES-2019         0801918	RAPID RESPONSE 2019	0801419	17.278	0418WOR000	42,233	35,103
TEACHER EXTERNSHIP-2018         0802018         17.278         0418WOS000         3,425         -2           WIOA DW-2018         0800818         17.278         0417WOD000         2,458         (228)           Pass-through Texas Workforce Commission, Subtotal         L         2         11,004,294         6,887,208           Pass-Through Texas Workforce Commission:           REA-2019         0803319         17.225         0419REA000         489,265         325,330           REA-2018         0803318         17.225         0419REA000         44,643         28,677           TAA-2019         0802119         17.245         0419TRA000         322,830         290,878           TAA-2019         0802119         17.245         0419TRA000         322,830         290,878           TAA-2018         0802119         17.245         0419TRA000         14,810         131,248           TWC RAG ISAMS-2019         080119         17.277         0417NDW000         123,019         99,778           Pass-Through Texas Workforce Commission, Subtotal         17.207         0419WPA000         593,456         (39,104)           RAG ES-2019         0801919         17.207         0419WPA000         593,456         (39,104) <td>PAF YOUTH PERFORMANCE-18</td> <td>0803118</td> <td>17.278</td> <td>0418PAF000</td> <td>29,500</td> <td>-</td>	PAF YOUTH PERFORMANCE-18	0803118	17.278	0418PAF000	29,500	-
WIOA DW-2018         0800818         17.278         0417WOD000         2,458         (228)           Pass-through Texas Workforce Commission, Subtoal         11,004,294         6,887,208           Pass-Through Texas Workforce Commission:           REA-2019         0803319         17.225         0419REA000         489,265         325,330           REA-2018         0803318         17.225         0418REA000         44,643         28,677           TAA-2019         0802119         17.245         0419TRA000         322,830         290,878           TAA-2019         0802118         17.245         0419RRA000         141,810         131,248           TWC RAG ISAMS-2019         0801719         17.273         0419RAG000         1,883            Pass-Through Texas Workforce Commission, Subtotal         71.277         0417NDW000         123,019         99,778           Employment Service Cluster           Pass-Through Texas Workforce Commission         8081919         17.207         0419WPA000         593,456         (39,104)           RAG ES-2019         0801919         17.207         0419WPA000         593,456         (39,104)           REMBURSE BUILDING FEE         0804119         17.207	RAPID RESPONSE 2020	0801420	17.278	0419WOR001	16,072	11,964
Pass-through Texas Workforce Commission, Subtotal   11,004,294   6,887,208	TEACHER EXTERNSHIP-2018	0802018	17.278	0418WOS000	3,425	-
WIOA Cluster, Subtotal         11,004,294         6,887,208           Pass-Through Texas Workforce Commission:           REA-2019         0803319         17,225         0419REA000         489,265         325,330           REA-2018         0803318         17,225         0419REA000         44,643         28,677           TAA-2019         0802119         17,245         0419TRA000         322,830         290,878           TAA-2018         0802118         17,245         0418TRA000         141,810         131,248           TWC RAG ISAMS-2019         0801719         17,273         0419RAG000         1,883         -           NDW OIL GAS         0803817         17,277         0417NDW000         123,019         99,778           Pass-Through Texas Workforce Commission, Subtotal         T.277         0417NDW000         123,019         99,778           Employment Service Cluster         Bass-Through Texas Workforce Commission         T.207         0419WPA000         593,456         (39,104)           RAG ES-2019         0801919         17,207         0419WPA000         123,827         15,278           WCI 2019         0803419         17,207         0419WPA001         21,785         -           RE	WIOA DW-2018	0800818	17.278	0417WOD000	2,458	(228)
Pass-Through Texas Workforce Commission:           REA-2019         0803319         17.225         0419REA000         489,265         325,330           REA-2018         0803318         17.225         0418REA000         44,643         28,677           TAA-2019         0802119         17.245         0419TRA000         322,830         290,878           TAA-2018         0802118         17.245         0418TRA000         141,810         131,248           TWC RAG ISAMS-2019         0801719         17.273         0419RAG000         1,883         -           NDW OIL GAS         0803817         17.277         0417NDW000         123,019         99,778           Pass-Through Texas Workforce Commission, Subtotal         TY.207         0419WPA000         123,450         875,911           Employment Service Cluster         TY.207         0419WPA000         593,456         (39,104)           RAG ES-2019         0801918         17.207         0419WPA000         123,827         15,278           WCI 2019         0803419         17.207         0419WC1000         48,238         (2)           REIMBURSE BUILDING FEE         0804119         17.207         0419WPA001         21,785         -           TWC RAG ISAMS-2019	Pass-through Texas Workforce Commission, Subtotal				11,004,294	6,887,208
REA-2019         0803319         17.225         0419REA000         489,265         325,330           REA-2018         0803318         17.225         0418REA000         44,643         28,677           TAA-2019         0802119         17.245         0419TRA000         322,830         290,878           TAA-2018         0802118         17.245         0418TRA000         141,810         131,248           TWC RAG ISAMS-2019         0801719         17.273         0419RAG000         1,883         -           NDW OIL GAS         0803817         17.277         0417NDW000         123,019         99,778           Pass-Through Texas Workforce Commission, Subtotal         Employment Service Cluster         V         1,123,450         875,911           Employment Service Cluster         V         17.207         0419WPA000         593,456         (39,104)           RAG ES-2018         0801918         17.207         0418WPA000         123,827         15,278           WCI 2019         0803419         17.207         0419WC1000         48,238         (2)           REIMBURSE BUILDING FEE         0804119         17.207         0419WPA001         21,785         -           TWC RAG ISAMS-2019         0801719         17.207 <t< td=""><td>WIOA Cluster, Subtotal</td><td></td><td></td><td></td><td>11,004,294</td><td>6,887,208</td></t<>	WIOA Cluster, Subtotal				11,004,294	6,887,208
REA-2018         0803318         17.225         0418REA000         44,643         28,677           TAA-2019         0802119         17.245         0419TRA000         322,830         290,878           TAA-2018         0802118         17.245         0418TRA000         141,810         131,248           TWC RAG ISAMS-2019         0801719         17.273         0419RAG000         1,883         -           NDW OIL GAS         0803817         17.277         0417NDW000         123,019         99,778           Employment Service Cluster           Pass-Through Texas Workforce Commission, Subtotal         T7.277         0417NDW000         123,019         99,778           Employment Service Cluster         875,911         1,123,450         875,911           Employment Service Cluster         17.207         0419WPA000         593,456         (39,104)           RAG ES-2018         0801918         17.207         0419WPA000         123,827         15,278           WCI 2019         0803419         17.207         0419WPA001         21,785         -           TWC RAG ISAMS-2019         0804119         17.207         0419WPA001         21,785         -           Pass-through Texas Workforce Commission, Subtotal <td< td=""><td>Pass-Through Texas Workforce Commission:</td><td></td><td></td><td></td><td></td><td></td></td<>	Pass-Through Texas Workforce Commission:					
TAA-2019         0802119         17.245         0419TRA000         322,830         290,878           TAA-2018         0802118         17.245         0418TRA000         141,810         131,248           TWC RAG ISAMS-2019         0801719         17.273         0419RAG000         1,883         -           NDW OIL GAS         0803817         17.277         0417NDW000         123,019         99,778           Pass-Through Texas Workforce Commission, Subtotal         59,711         59,711         59,711         59,711           Employment Service Cluster         60,712         70,702         7	REA-2019	0803319	17.225	0419REA000	489,265	325,330
TAA-2018         0802118         17.245         0418TRA000         141,810         131,248           TWC RAG ISAMS-2019         0801719         17.273         0419RAG000         1,883         -           NDW OIL GAS         0803817         17.277         0417NDW000         123,019         99,778           Employment Service Cluster           Pass-Through Texas Workforce Commission:           RAG ES-2019         0801919         17.207         0419WPA000         593,456         (39,104)           RAG ES-2018         0801918         17.207         0418WPA000         123,827         15,278           WCI 2019         0803419         17.207         0419WC1000         48,238         (2)           REIMBURSE BUILDING FEE         0804119         17.207         0419WPA001         21,785         -           TWC RAG ISAMS-2019         0801719         17.207         0419RAG000         21,410         -           Pass-through Texas Workforce Commission, Subtotal         808,716         (23,828)	REA-2018	0803318	17.225	0418REA000	44,643	28,677
TWC RAG ISAMS-2019         0801719         17.273         0419RAG000         1,883         -           NDW OIL GAS         0803817         17.277         0417NDW000         123,019         99,778           Pass-Through Texas Workforce Commission, Subtotal           Employment Service Cluster           Pass-Through Texas Workforce Commission:         Value of the commission of the commissio	TAA-2019	0802119	17.245	0419TRA000	322,830	290,878
NDW OIL GAS         0803817         17.277         0417NDW000         123,019         99,778           Pass-Through Texas Workforce Commission, Subtotal         1,123,450         875,911           Employment Service Cluster           Pass-Through Texas Workforce Commission:           RAG ES-2019         0801919         17.207         0419WPA000         593,456         (39,104)           RAG ES-2018         0801918         17.207         0419WPA000         123,827         15,278           WCI 2019         0803419         17.207         0419WC1000         48,238         (2)           REIMBURSE BUILDING FEE         0804119         17.207         0419WPA001         21,785         -           TWC RAG ISAMS-2019         0801719         17.207         0419RAG000         21,410         -           Pass-through Texas Workforce Commission, Subtotal         808,716         (23,828)	TAA-2018	0802118	17.245	0418TRA000	141,810	131,248
Pass-Through Texas Workforce Commission, Subtotal         1,123,450         875,911           Employment Service Cluster           Pass-Through Texas Workforce Commission:           RAG ES-2019         0801919         17.207         0419WPA000         593,456         (39,104)           RAG ES-2018         0801918         17.207         0418WPA000         123,827         15,278           WCI 2019         0803419         17.207         0419WC1000         48,238         (2)           REIMBURSE BUILDING FEE         0804119         17.207         0419WPA001         21,785         -           TWC RAG ISAMS-2019         0801719         17.207         0419RAG000         21,410         -           Pass-through Texas Workforce Commission, Subtotal         808,716         (23,828)	TWC RAG ISAMS-2019	0801719	17.273	0419RAG000	1,883	-
Employment Service Cluster   Pass-Through Texas Workforce Commission:	NDW OIL GAS	0803817	17.277	0417NDW000	123,019	99,778
Pass-Through Texas Workforce Commission:           RAG ES-2019         0801919         17.207         0419WPA000         593,456         (39,104)           RAG ES-2018         0801918         17.207         0418WPA000         123,827         15,278           WCI 2019         0803419         17.207         0419WC1000         48,238         (2)           REIMBURSE BUILDING FEE         0804119         17.207         0419WPA001         21,785         -           TWC RAG ISAMS-2019         0801719         17.207         0419RAG000         21,410         -           Pass-through Texas Workforce Commission, Subtotal         808,716         (23,828)           Employment Service Cluster, Subtotal         808,716         (23,828)	Pass-Through Texas Workforce Commission, Subtotal				1,123,450	875,911
RAG ES-2019         0801919         17.207         0419WPA000         593,456         (39,104)           RAG ES-2018         0801918         17.207         0418WPA000         123,827         15,278           WCI 2019         0803419         17.207         0419WC1000         48,238         (2)           REIMBURSE BUILDING FEE         0804119         17.207         0419WPA001         21,785         -           TWC RAG ISAMS-2019         0801719         17.207         0419RAG000         21,410         -           Pass-through Texas Workforce Commission, Subtotal         808,716         (23,828)           Employment Service Cluster, Subtotal         808,716         (23,828)						
RAG ES-2018         0801918         17.207         0418WPA000         123,827         15,278           WCI 2019         0803419         17.207         0419WC1000         48,238         (2)           REIMBURSE BUILDING FEE         0804119         17.207         0419WPA001         21,785         -           TWC RAG ISAMS-2019         0801719         17.207         0419RAG000         21,410         -           Pass-through Texas Workforce Commission, Subtotal         808,716         (23,828)           Employment Service Cluster, Subtotal         808,716         (23,828)	Pass-Through Texas Workforce Commission:					
WCI 2019         0803419         17.207         0419WCI000         48,238         (2)           REIMBURSE BUILDING FEE         0804119         17.207         0419WPA001         21,785         -           TWC RAG ISAMS-2019         0801719         17.207         0419RAG000         21,410         -           Pass-through Texas Workforce Commission, Subtotal         808,716         (23,828)           Employment Service Cluster, Subtotal         808,716         (23,828)						
REIMBURSE BUILDING FEE         0804119         17.207         0419WPA001         21,785         -           TWC RAG ISAMS-2019         0801719         17.207         0419RAG000         21,410         -           Pass-through Texas Workforce Commission, Subtotal         808,716         (23,828)           Employment Service Cluster, Subtotal         808,716         (23,828)						
TWC RAG ISAMS-2019         0801719         17.207         0419RAG000         21,410         -           Pass-through Texas Workforce Commission, Subtotal         808,716         (23,828)           Employment Service Cluster, Subtotal         808,716         (23,828)						(2)
Pass-through Texas Workforce Commission, Subtotal808,716(23,828)Employment Service Cluster, Subtotal808,716(23,828)						-
Employment Service Cluster, Subtotal 808,716 (23,828)		0801719	17.207	0419RAG000		
TOTAL DEPARTMENT OF LABOR 11 12,936,460 7,739,291	- · ·					
	TOTAL DEPARTMENT OF LABOR		11		12,936,460	7,739,291

	NCTCOG Grant	Federal CFDA		Total Federal	Passed through to Subrecipient
Pederal Grantor/Pass-Through Grantor / Program Title	Number	Number	Contract Number	Expenditures	Expenditures
U.S. DEPARTMENT OF HOMELAND SECURITY					
Direct Federal Emergency Management:	0.550.440	07.045	T) = 2015 G1 00001 G01	h 15054	
CTP-W. FORK TRINITY	0668418	97.045	EMT-2017-CA-00034-SO1	\$ 173,761	\$ -
CTP-EAST FORK TRINITY	0668517	97.045	EMT-2016-CA-00021-SO1	153,727	-
18 CTP-MARYS CREEK	0668519	97.045	EMT-2018-CA-00023-S01	106,757	-
CTP-MIDDLE BRAZOS	0668617	97.045	EMT-2016-CA-00023-SO1	59,033	-
CTP-W. FORK TRINITY	0668417	97.045	EMT-2016-CA-00024-SO1	52,587	-
CTP-RICH CHAM HUC-8	0668518	97.045	EMT-2017-CA-00028-SO1	35,973	-
18 CTP COG PM	0668419	97.045	EMT-2018-CA-00024-SO1	16,965	-
FY17-COMS-COG	0668218	97.045	EMT-2017-CA-00026-SO1	15,616	-
18 CHARMS COG	0668219	97.045	EMT-2018-CA-00025-SO1	2,526	-
FY17-CTP-COG-PM	0668318	97.045	EMT-2017-CA-00027-SO1	646	
Direct Federal Emergency Management, Subtotal				617,591	
Pass-Through Office of the Governor:					
SHGP 18	0901Y18	97.067	2945604	435,423	_
URBAN AREA SECURITY 2018	0902Y18	97.067	2984204	159,152	-
URBAN AREA SECURITY 2018	0902Y18	97.067	3693301	112,383	_
URBAN AREA SECURITY 2016	0902Y16	97.067	3547301	103,513	_
STATE HOMELAND SECURIT 17	0901Y17	97.067	2945503	88,651	_
STATE HOMELAND SECURIT 17	0901Y17	97.067	3306301	88,543	_
SHGP 18	0901Y18	97.067	2945404	82,451	_
STATE HOMELAND SECURIT 17	0901Y17	97.067	2945403	63,100	_
SHGP 18	0901Y18	97.067	3061403	51,983	_
SHGP 18	0901118 0901Y18	97.067	2945504	45,428	-
URBAN AREA SECURITY 2018	0902Y18	97.067	2984002	42,870	_
SHGP 18	0902118 0901Y18	97.067	30090216	23,811	-
SHGP 18	0901118 0901Y18	97.067	2945304	20,926	-
URBAN AREA SECURITY 2018	0901118 0902Y18	97.067	2983904	14,087	-
STATE HOMELAND SECURIT 17	0902118 0901Y17	97.067	3061402	13,133	-
STATE HOMELAND SECURIT 17 STATE HOMELAND SECURIT 17					-
	0901Y17	97.067	2945303	8,115	-
URBAN AREA SECURITY 2018	0902Y18	97.067	2984304	7,000	-
SHGP 18	0901Y18	97.067	3303402	5,060	-
SHGP 18	0901Y18	97.067	3306302	4,439	-
STATE HOMELAND SECURIT 17	0901Y17	97.067	2945203	3,083	-
STATE HOMELAND SECURIT 16	0901Y16	97.067	2945202	1,166	-
URBAN AREA SECURITY 2017	0902Y17	97.067	2984203	699	-
URBAN AREA SECURITY 2017	0902Y17	97.067	2984303	(167)	-
STATE HOMELAND SECURIT 17	0901Y17	97.067	3303401	(1,135)	
Pass-Through Office of the Governor, Subtotal				1,373,714	
Pass-Through Texas Department of Public Safety:					
SAFE ROOM REBATE	0911992	97.039	DR-1999-002	947,395	-
HAZARD MITIGATION PROGRAM	0911923	97.039	DR-1999-023	17,890	-
SAFE RM DR-4223-053	0911053	97.039	DR-4223-053	(212,887)	-
PDM FY16-014 TARRANT CNTY	0911614	97.047	PDMC-PL-06-TX-2016-014	55,512	-
PDM FY17-008 PP AND PARKR	0911708	97.047	PDMC-PL-06-TX-2017-008	46,134	-
PDM FY17-001 ERATH	0911701	97.047	PDMC-PL-06-TX-2017-001	45,753	
Pass-Through Texas Department of Public Safety, Subto	tal			899,797	
TOTAL U.S. DEPARTMENT OF HOMELAND SECU	RITY			2,891,102	<u> </u>

Number   Number   Number   Number   Contract Number   Expenditures   Expenditures	FOR THE YEAR ENDED SEPTEMBER 30, 2019	) Grant	CFDA		Total Federal	to Subrecipient
SNAP_C10ser   Pass-Through Texas Workforce Commission:   SNAP_2019	ederal Grantor/Pass-Through Grantor / Program Title			Contract Number		_
Pass-Through Texas Workforce Commission:	U.S. DEPARTMENT OF AGRICULTURE					
SAAP 2019   0800919   10.561   0419NNE000   5759.368   5.26.577   5NAP 2018   0800918   10.561   0418NNE000   (77.616)   681.752   526.577   5NAP Cluster, Subtotal   681.752   526.577   50.5						
SNAP-2018	Pass-Through Texas Workforce Commission:					
Pass Through Texas Workforce Commission, Subtotal   681.752   526.57;   SNAP Cluster, Subtotal   681.752   526.57;   SNAP Cluster, Subtotal   681.752   526.57;   SNAP Cluster, Subtotal   70.721009   66.039   DE-01f40101-0   173.801   169.955;   PAREA 2015-INTX AIRPOR   0721008   66.039   DE-01f2101-0   (14.084)   169.955;   Pass Through Texas Commission on Environmental Quality;   169.955;   Pass-Through Texas Commission on Environmental Quality; Subtotal   131.634   128.451   WATER QUALITY MGT PING   0667019   66.454   582-19-90148   128.451   131.634   Pass-Through Texas Commission on Environmental Quality; Subtotal   131.634   131.634   Pass-Through Texas Commission on Environmental Quality; Subtotal   131.634   131.634   Pass-Through Texas Commission on Environmental Quality; Subtotal   131.634   169.955   Pass-Through Health and Human Services   169.955   Pass-Through Health and Human Services   169.955   Pass-Through Health and Human Services   169.955   169.955   Pass-Through Health and Human Services   132.515   169.955   Pass-Through Health and Human Services   133.026   159.915   159.915   Pass-Through Health and Human Services   133.026   159.915   159.915   159.915   Pass-Through Health and Human Services   133.026   159.915	SNAP-2019	0800919	10.561	0419SNE000	\$ 759,368	\$ 526,572
SSAP Clusier, Subtotal   S81.752   S26.872   TOTAL U.S. DEPARTMENT OF AGRICULTURE   S20.877	SNAP-2018	0800918	10.561	0418SNE000	(77,616)	
Colored Programs	Pass-Through Texas Workforce Commission, Subtotal				681,752	526,572
Direct Programs   17,580   169,955   169,955   17,580   169,955   17,580   169,955   17,580   169,955   17,580   169,955   169,955   17,580   169,955   17,580   169,955   17,580   169,955   17,580   169,955   17,580   169,955   17,580   169,955   17,580   169,955   17,580   169,955   17,580   169,955   17,580   169,955   17,580   169,955   17,580   169,955   17,580   169,955   17,580   169,955   17,580	SNAP Cluster, Subtotal				681,752	526,572
Direct Programs:   EPA DERA 2017	TOTAL U.S. DEPARTMENT OF AGRICULTURE				681,752	526,572
### PADERA 2017   0721009   66.039   DE-01f40101-0   173,801   169,955   ### PADERA 2015-NTX AIRPOR   0721008   66.039   DE-01f12101-0   (14,084)   ### Direct Programs, Subtotal   159,717   169,955   ### Pass-Through Texas Commission on Environmental Quality:  ### WATER QUALITY MCT PING   0667019   66.454   582-19-90148   128,451   ### WATER QUALITY MCT PING   0667020   66.454   582-20-10168   31,813   ### Pass-Through Texas Commission on Environmental Quality, Subtotal   131,634   ### TOTAL U.S. ENVIRONMENTAL PROTECTION AGENCY   291,351   169,955   ### U.S. CORPORATION FOR NATIONAL AND COMMUNITY SERVICE  ### Direct Program:  ### ### BASS-Through Health and Human Services:  ### USTA   0302519   94.013   17VSWTX006   511   ### Pass-Through Health and Human Services, Subtotal   511   ### TOTAL U.S. CORPORATION FOR NATIONAL AND COMMUNITY SERVICE   133,026   ### U.S. DEPARTMENT OF ENERGY  ### U.S. DEPARTMENT OF ENERGY  ### Direct Programs, Subtotal   50,915   ### U.S. DEPARTMENT OF ENERGY   50,915   ### Direct Program:  ### CLEAN CITIES DEPT GRANT   0740018   81.086   DE-EE0007410   50,915   ### DIRECT Programs Subtotal   50,915   ### U.S. DEPARTMENT OF COMMERCE   50,915   ### DIRECT Programs Subtotal   50,915   ### DIRECT Programs Subtotal   50,915   ### DIRECT Programs Subtotal   50,915   ### U.S. DEPARTMENT OF COMMERCE   50,915   ### DIRECT Programs Subtotal   50,915   ### DIRECT Programs Subtotal   50,915   ### DIRECT Programs Subtotal   50,915   ### U.S. DEPARTMENT OF COMMERCE   50,915   ### DIRECT Programs Subtotal   50,915   ### DIRECT P	U.S. ENVIRONMENTAL PROTECTION AGENCY					
DE-OIF12101-0	Direct Programs:					
Direct Programs, Subtotal   159,717   169,955	EPA DERA 2017	0721009	66.039	DE-01f40101-0	173,801	169,955
Pass-Through Texas Commission on Environmental Quality:   WATER QUALITY MGT PLNG	EPA DERA 2015:NTX AIRPOR	0721008	66.039	DE-01F12101-0	(14,084)	-
WATER QUALITY MGT PLNG         0667019         66.454         582-19-90148         128,451           WATER QUALITY MGT PLNG         0667020         66.454         582-20-10168         3,183           Pass-Through Feass Chumission on Environmental Quality, Subtotal         131,634         131,634           TOTAL U.S. ENVIRONMENTAL PROTECTION AGENCY         291,351         169,955           U.S CORPORATION FOR NATIONAL AND COMMUNITY SERVICE         Direct Program:         312,515         169,955           U.S CORPORATION FOR NATIONAL AND COMMUNITY SERVICE         132,515         169,955         175,72	Direct Programs, Subtotal				159,717	169,955
### WATER QUALITY MGT PLNG	Pass-Through Texas Commission on Environmental Qua	ality:				
### WATER QUALITY MGT PLNG	-	-	66.454	582-19-90148	128,451	_
Pass-Through Texas Commission on Environmental Quality, Subtotal   131,634   291,351   169,955	WATER OUALITY MGT PLNG	0667020	66.454	582-20-10168		_
Component   Comp	~					
Direct Program:   RSVP		• /				169,955
Direct Program:   RSVP	II S CODDODATION FOR NATIONAL AND COMMI	NITV CEDVI	CF			
RSVP		MIII SERVI	CE			
Direct Program, Subtotal   132,515	9	0202001	04.002	17CDWTV012	122 515	
Pass-Through Health and Human Services:   VISTA		0303001	94.002	173KW1A013		
VISTA	-					
Pass-Through Health and Human Services, Subtotal   511   133,026		0202510	04.012	1711011771006	~1.1	
U.S. DEPARTMENT OF ENERGY   Direct Program:   CLEAN CITIES OEPT GRANT   0740018   81.086   DE-EE0007410   50,915   Direct Program, Subtotal   50,915   CLEAN CITIES OEPT GRANT   0740018   81.086   DE-EE0007410   50,915   Direct Program, Subtotal   50,915   CLEAN CITIES OEPT GRANT   50,915   CLEAN CITIES OEPT GRANT OF ENERGY   50,915   CLEAN CITIES OEPT GRANT   50		0302519	94.013	17VSWTX006		
U.S. DEPARTMENT OF ENERGY  Direct Program:  CLEAN CITIES OEPT GRANT 0740018 81.086 DE-EE0007410 50,915  Direct Program, Subtotal 50,915  TOTAL U.S. DEPARTMENT OF ENERGY 50,915  U.S. DEPARTMENT OF COMMERCE  Direct Program:  EDA CEDS 0100005 11.302 ED18AUS3020008 31,216  Direct Program, Subtotal 31,216  TOTAL U.S. DEPARTMENT OF COMMERCE 31,216  U.S. DEPARTMENT OF HOUSING AND URBAN DEVELOPMENT  CDBG - State-Administered Cluster:  Pass-Through Texas Department of Agriculture:  TDA CDBG 0667119 14.228 C717207 20,350  Pass-Through Texas Department of Agriculture, Subtotal 20,350  TOTAL U.S. DEPARTMENT OF HOUSING AND URBAN DEVELOPMENT		COMMUNIT	Y SERVICE			
Direct Program:   CLEAN CITIES OEPT GRANT   0740018   81.086   DE-EE0007410   50,915     Direct Program, Subtotal   50,915     TOTAL U.S. DEPARTMENT OF ENERGY   50,915     U.S. DEPARTMENT OF COMMERCE     Direct Program:   EDA CEDS   0100005   11.302   ED18AUS3020008   31,216     Direct Program, Subtotal   31,216     TOTAL U.S. DEPARTMENT OF COMMERCE   31,216     U.S. DEPARTMENT OF HOUSING AND URBAN DEVELOPMENT     CDBG - State-Administered Cluster:   Pass-Through Texas Department of Agriculture:   TDA CDBG   0667119   14.228   C717207   20,350     Pass-Through Texas Department of Agriculture, Subtotal   20,350     TOTAL U.S. DEPARTMENT OF HOUSING AND URBAN DEVELOPMENT   20,350     TOTAL U.S. DEPARTMENT OF HOUSING AND URBAN DEVELOPMENT   20,350     TOTAL U.S. DEPARTMENT OF HOUSING AND URBAN DEVELOPMENT   20,350     TOTAL U.S. DEPARTMENT OF HOUSING AND URBAN DEVELOPMENT   20,350     TOTAL U.S. DEPARTMENT OF HOUSING AND URBAN DEVELOPMENT   20,350     TOTAL U.S. DEPARTMENT OF HOUSING AND URBAN DEVELOPMENT   20,350     TOTAL U.S. DEPARTMENT OF HOUSING AND URBAN DEVELOPMENT   20,350     TOTAL U.S. DEPARTMENT OF HOUSING AND URBAN DEVELOPMENT   20,350     TOTAL U.S. DEPARTMENT OF HOUSING AND URBAN DEVELOPMENT   20,350     TOTAL U.S. DEPARTMENT OF HOUSING AND URBAN DEVELOPMENT   20,350     TOTAL U.S. DEPARTMENT OF HOUSING AND URBAN DEVELOPMENT   20,350     TOTAL U.S. DEPARTMENT OF HOUSING AND URBAN DEVELOPMENT   20,350     TOTAL U.S. DEPARTMENT OF HOUSING AND URBAN DEVELOPMENT   20,350     TOTAL U.S. DEPARTMENT OF HOUSING AND URBAN DEVELOPMENT   20,350     TOTAL U.S. DEPARTMENT OF HOUSING AND URBAN DEVELOPMENT   20,350     TOTAL U.S. DEPARTMENT OF HOUSING AND URBAN DEVELOPMENT   20,350     TOTAL U.S. DEPARTMENT OF HOUSING AND URBAN DEVELOPMENT   20,350		0011211201121	1 5211 / 102		100,020	
CLEAN CITIES OEPT GRANT   0740018   81.086   DE-EE0007410   50,915						
Direct Program, Subtotal  TOTAL U.S. DEPARTMENT OF ENERGY  U.S. DEPARTMENT OF COMMERCE  Direct Program:  EDA CEDS  Direct Program, Subtotal  TOTAL U.S. DEPARTMENT OF COMMERCE  Direct Program, Subtotal  31,216  TOTAL U.S. DEPARTMENT OF COMMERCE  U.S. DEPARTMENT OF HOUSING AND URBAN DEVELOPMENT  CDBG - State-Administered Cluster:  Pass-Through Texas Department of Agriculture:  TDA CDBG  Pass-Through Texas Department of Agriculture, Subtotal  TOTAL U.S. DEPARTMENT OF HOUSING AND URBAN DEVELOPMENT  20,350  TOTAL U.S. DEPARTMENT OF HOUSING AND URBAN DEVELOPMENT  20,350	Direct Program:					
TOTAL U.S. DEPARTMENT OF ENERGY  U.S. DEPARTMENT OF COMMERCE  Direct Program:  EDA CEDS  0100005  11.302  ED18AUS3020008  31,216  31,216  TOTAL U.S. DEPARTMENT OF COMMERCE  U.S. DEPARTMENT OF COMMERCE  U.S. DEPARTMENT OF HOUSING AND URBAN DEVELOPMENT  CDBG - State-Administered Cluster:  Pass-Through Texas Department of Agriculture:  TDA CDBG  Pass-Through Texas Department of Agriculture, Subtotal  TOTAL U.S. DEPARTMENT OF HOUSING AND URBAN DEVELOPMENT  20,350  TOTAL U.S. DEPARTMENT OF HOUSING AND URBAN DEVELOPMENT  20,350	CLEAN CITIES OEPT GRANT	0740018	81.086	DE-EE0007410	50,915	
U.S. DEPARTMENT OF COMMERCE  Direct Program:  EDA CEDS  0100005  11.302  ED18AUS3020008  31,216  31,216  TOTAL U.S. DEPARTMENT OF COMMERCE  U.S. DEPARTMENT OF HOUSING AND URBAN DEVELOPMENT  CDBG - State-Administered Cluster:  Pass-Through Texas Department of Agriculture:  TDA CDBG  0667119  14.228  C717207  20,350  Pass-Through Texas Department of Agriculture, Subtotal  TOTAL U.S. DEPARTMENT OF HOUSING AND URBAN DEVELOPMENT  20,350	Direct Program, Subtotal				50,915	
Direct Program:  EDA CEDS  0100005  11.302  ED18AUS3020008  31,216  31,216  TOTAL U.S. DEPARTMENT OF COMMERCE  U.S. DEPARTMENT OF HOUSING AND URBAN DEVELOPMENT  CDBG - State-Administered Cluster:  Pass-Through Texas Department of Agriculture:  TDA CDBG  0667119  14.228  C717207  20,350  Pass-Through Texas Department of Agriculture, Subtotal  TOTAL U.S. DEPARTMENT OF HOUSING AND URBAN DEVELOPMENT  20,350	TOTAL U.S. DEPARTMENT OF ENERGY				50,915	-
### EDA CEDS	U.S. DEPARTMENT OF COMMERCE					
Direct Program, Subtotal  TOTAL U.S. DEPARTMENT OF COMMERCE  U.S. DEPARTMENT OF HOUSING AND URBAN DEVELOPMENT  CDBG - State-Administered Cluster:  Pass-Through Texas Department of Agriculture:  TDA CDBG 0667119 14.228 C717207 20,350  Pass-Through Texas Department of Agriculture, Subtotal 20,350  TOTAL U.S. DEPARTMENT OF HOUSING AND URBAN DEVELOPMENT 20,350	Direct Program:					
TOTAL U.S. DEPARTMENT OF COMMERCE  U.S. DEPARTMENT OF HOUSING AND URBAN DEVELOPMENT  CDBG - State-Administered Cluster:  Pass-Through Texas Department of Agriculture:  TDA CDBG 0667119 14.228 C717207 20,350  Pass-Through Texas Department of Agriculture, Subtotal 20,350  TOTAL U.S. DEPARTMENT OF HOUSING AND URBAN DEVELOPMENT 20,350	EDA CEDS	0100005	11.302	ED18AUS3020008	31,216	-
U.S. DEPARTMENT OF HOUSING AND URBAN DEVELOPMENT  CDBG - State-Administered Cluster:  Pass-Through Texas Department of Agriculture:  TDA CDBG 0667119 14.228 C717207 20,350  Pass-Through Texas Department of Agriculture, Subtotal 20,350  TOTAL U.S. DEPARTMENT OF HOUSING AND URBAN DEVELOPMENT 20,350	Direct Program, Subtotal				31,216	
CDBG - State-Administered Cluster:  Pass-Through Texas Department of Agriculture:  TDA CDBG 0667119 14.228 C717207 20,350  Pass-Through Texas Department of Agriculture, Subtotal 20,350  TOTAL U.S. DEPARTMENT OF HOUSING AND URBAN DEVELOPMENT 20,350	TOTAL U.S. DEPARTMENT OF COMMERCE				31,216	-
CDBG - State-Administered Cluster:  Pass-Through Texas Department of Agriculture:  TDA CDBG 0667119 14.228 C717207 20,350  Pass-Through Texas Department of Agriculture, Subtotal 20,350  TOTAL U.S. DEPARTMENT OF HOUSING AND URBAN DEVELOPMENT 20,350	U.S. DEPARTMENT OF HOUSING AND URBAN DEV	ELOPMENT	•			
Pass-Through Texas Department of Agriculture:  TDA CDBG 0667119 14.228 C717207 20,350  Pass-Through Texas Department of Agriculture, Subtotal 20,350  TOTAL U.S. DEPARTMENT OF HOUSING AND URBAN DEVELOPMENT 20,350						
TDA CDBG 0667119 14.228 C717207 20,350  Pass-Through Texas Department of Agriculture, Subtotal 20,350  TOTAL U.S. DEPARTMENT OF HOUSING AND URBAN DEVELOPMENT 20,350						
Pass-Through Texas Department of Agriculture, Subtotal 20,350  TOTAL U.S. DEPARTMENT OF HOUSING AND URBAN DEVELOPMENT 20,350	-	0667119	14.228	C717207	20.350	-
TOTAL U.S. DEPARTMENT OF HOUSING AND URBAN DEVELOPMENT 20,350			220	0,1,20,		
	• •		DMENT			
TOTAL EXPENDITURES OF FEDERAL AWARDS \$ 96,287,775 \$ 53,495,610			PENIEN I			
	TOTAL EXPENDITURES OF FEDERAL AWAR	KDS.			\$ 96,287,775	\$ 53,495,616

NOTES TO THE SCHEDULE OF EXPENDITURES OF FEDERAL AWARDS For The Year Ended September 30, 2019

#### Note 1 - Basis of Presentation

The accompanying schedule of expenditures of federal awards (the "Schedule") includes the federal grant activity of North Central Texas Council of Governments (the "Council") under programs of the federal government for the year ended September 30, 2019. The information in this Schedule is presented in accordance with the requirements of Office of Management and Budget (OMB) *Uniform Guidance*. Because the Schedule presents only a selected portion of the operations of the Council, it is not intended to and does not present the financial position, changes in net position or cash flows of the Council.

### **Note 2 - Summary of Significant Accounting Policies**

The Council accounts for all federal awards under programs of the federal government in the General and Special Revenue Funds. These programs are accounted for using a current financial resources measurement focus. With this measurement focus, only current assets and current liabilities are generally included on the balance sheet. Operating statements of these funds present increases (i.e. revenues and other financing sources) and decreases (i.e. expenditures and other financing uses) in net current assets.

The modified accrual basis of accounting is used for these funds. This basis of accounting recognizes revenues in the accounting period in which they become susceptible to accrual, i.e. both measurable and available, and expenditures in the accounting period in which the liability is incurred, if measurable, except for certain compensated absences and claims and judgments, which are recognized when the obligations are expected to be liquidated with expendable available financial resources.

Federal grant funds for governmental funds are considered to be earned to the extent of expenditures made under the provisions of the grant. When such funds are advanced to the Council, they are recorded as unearned revenues until earned. Otherwise, federal grant funds are received on a reimbursement basis from the respective federal program agencies. Generally, unused balances are returned to the grantor at the close of specified project periods. The Council has elected not to use the 10 percent de minimis indirect cost rate allowed under the *Uniform Guidance*.

#### **Note 3 - Relationship to Federal Financial Reports**

Amounts reported in the accompanying schedule may not agree with the amounts reported in the related federal financial reports with grantor agencies because of accruals which would be included in the next report filed with the agencies.

NOTES TO THE SCHEDULE OF EXPENDITURES OF FEDERAL AWARDS (continued) For The Year Ended September 30, 2019

# **Note 4 - Relationship to the Basic Financial Statements**

Federal awards revenues are reported in the Council's basic financial statements as follows:

Federal administered grants	\$ 7,867,231
State administered grants	122,167,014
Local administered grants	11,947
Less: State funded grant awards	33,758,417
Per Schedule of Expenditures of Federal Awards	\$ 96,287,775

# **Note 5 - Negative Amounts**

Due to a revision in the calculation of administrative costs, the funding agent has retroactively calculated certain grant expenditures. As a result of this recalculation, the affected grants reflect a negative balance on the current schedule of expenditures of federal awards.

SUMMARY SCHEDULE OF PRIOR AUDIT FINDINGS

For The Year Ended September 30, 2019

Federal regulations, Title 2 U.S. Code of Federal Regulations Section 200.511 states, "The auditee is responsible for follow-up and corrective action on all audit findings. As part of this responsibility, the auditee must prepare a summary schedule of prior audit findings." The summary schedule of prior audit findings must report the status of the following:

- All audit findings included in the prior audit's schedule of findings and questioned costs and
- All audit findings reported in the prior audit's summary schedule of prior audit findings except audit findings listed as corrected.

# I. Prior Audit Findings

None reported

**CORRECTIVE ACTION PLAN** 

For The Year Ended September 30, 2019

Federal regulations, Title 2 U.S. Code of Federal Regulations §200.511 states, "At the completion of the audit, the auditee must prepare, in a document separate from the auditor's findings described in §200.516 Audit findings, a corrective action plan to address each audit finding included in the current year auditor's reports."

# I. Corrective Action Plan

Not applicable